802.1X: Background, Theory & Implementation

Customized for NCET Conference 2007



Background, Theory & Implementation

March 16, 2007

Presented by: Jennifer Jabbusch, CISSP, HP MASE, CAD Mike McPherson, HP ProCurve Neal Hamilton, HP ProCurve








About Carolina Advanced Digital

For over 20 years, Carolina Advanced Digital, Inc. (CAD) has offered the highest level of engineering expertise in support of all enterprise sectors. Serving commercial accounts, hospitals, state, local and federal government, CAD focuses on IT infrastructure, security and management. The company helps customers guard their core network, ensuring network security and availability of critical data. For more information contact CAD at (800) 435-2212 or visit www.cadinc.com.





What's Covered

Part I: Background

What is 802.1X, where did it come from and why do we need it?


Part II: Theory 802.1X, what does it do and how does it work?

Part III: Implementation

How do you implement 802.1X and what are some migration considerations?

Part IV: 802.1X, NAC and IDM How does 802.1X fit into the big picture?


Part V: Technical Overview of EAP Communications



802.1X: Background, Theory & Implementation




Part I: 802.1X Background





What is 802.1X?

- •Port access control via extensible authentication
- •IEEE standard
- •Framework for authentication and authorization on 802 LANs
- •Framework for key distribution
- •Link layer solution
- •Solution for wired and wireless networks





Where Did 802.1X Come From?


2001- Original IEEE 802.1X standard **2004**- Update of IEEE 802.1X standard

Project Purpose of 802.1X

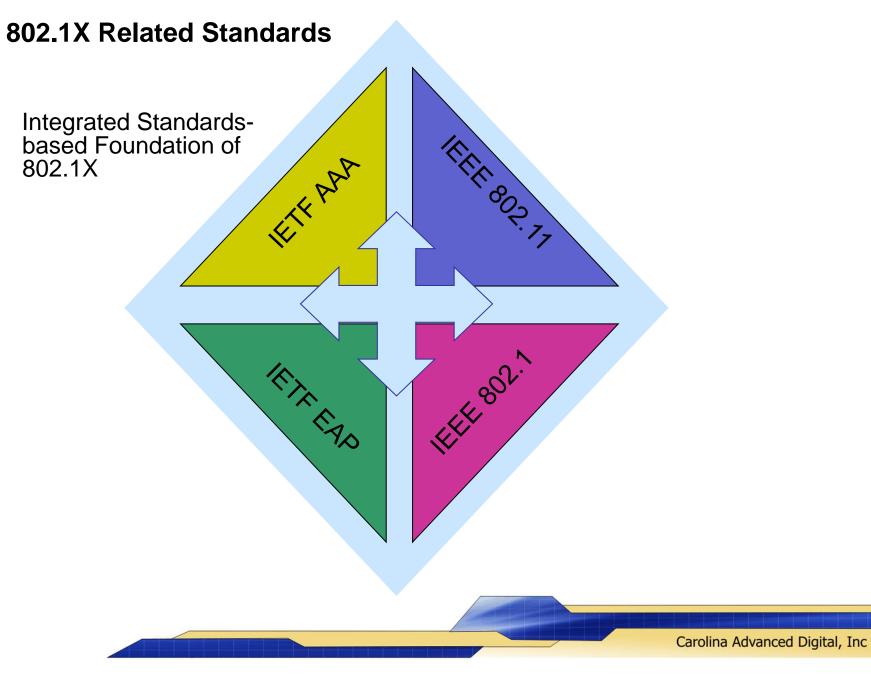
The standard provides common interoperable solutions using standards based authentication and authorization infrastructures already supporting schemes such as dial up access.

Abstract of the 802.1X Standard

Port-based network access control makes use of the physical access characteristics of IEEE 802® Local Area Networks (LAN) infrastructures in order to provide a means of authenticating and authorizing devices attached to a LAN port that has point-to- point connection characteristics, and of preventing access to that port in cases in which the authentication and authorization process fails.









HP: A Partner in Standards

Going With Standards

CAD has chosen ProCurve Networking by HP as its preferred partner for networking infrastructure because of its involvement in, and adoption of industry standards.

ProCurve Participation in IEEE

ProCurve and its leadership are very active in developing and adopting open networking standards to ensure interoperability of devices throughout the infrastructure

ProCurve's CTO Paul Congdon has developed and standardized several technologies, including the 802.1X Access Security Protocol.

In 2004, Congdon was elected Vice Chair of the IEEE 802.1 Higher Layer LAN Protocols Working Group.





HP ProCurve and Standards



Ethernet Switching Standards

IEEE 802.1X

Port Authentication Protocol

Trusted Computing Group

End Device Compliance Authorization

IETF Radius Extensions

Identity Driven Manager (IDM) Attributes

standards leadership

IETF NEA

Network Endpoint Assessment

IEEE 802.1AE

MAC Security / Ethernet Encryption

IEEE 802.1af

Encryption Key Agreement Protocol


IEEE 802.1AR

Secure Device Identity



802.1X and 'NAC'


- 802.1X, just one 'A'. Because 802.1X leverages RADIUS servers, which are authentication, authorization, and accounting (AAA) servers, 802.1X is sometimes assumed to provide all three functions. In reality, 802.1X provides only the authentication piece.
- NAC vs NAC. The inconsistent use of the "NAC" acronym within the industry causes some confusion. Some vendors and research firms use it to refer to **network admission control**, a fairly narrow function, while others use it to refer to **network access control**, a much broader set of functions that includes controlling what users do once they're authenticated and on the network.
- 802.1X is a standard method for port-based **network admission control**. User credentials (such as a password, one-time token, or digital certificate) must be validated before a physical LAN port or wireless access point can be used for network access.
- NAC (Network Access Control) builds on 802.1X to provide health and compliance checks prior to connection, policy-based resource control and continuous health and behavior monitoring as well as policy enforcement while connected.



802.1X: Background, Theory & Implementation










Protecting the Network

What are some network security technologies you're currently using?






Your Network Simplified





A Shift Towards Protecting the LAN






How 802.1X Protects Your Network

802.1X will help you...

•Prevent unauthorized access to the network

- •Extend physical security to each port
- •Protect the network from malicious users and propagation of traffic
- •Create a 'trusted infrastructure'
- •Eliminate rogue APs, unauthorized switches
- •Increase security and flexibility with dynamic VLAN assignment
- •Enhanced wireless security
- •Stop broadcast storms from loops
- •Provide a means for compliance reporting
- •Ease interoperability with a variety of other security software and hardware solutions



What's Inside: Parts of 802.1X

Tech Terms

Authenticator

An Authenticator is an entity that require authentication from the Supplicant. The Authenticator may be connected to the Supplicant at the other end of a point-to-point LAN segment or 802.11 wireless link.

Authentication Server

An Authentication Server is an entity that provides an Authentication Service to an Authenticator. This service verifies from the credentials provided by the Supplicant, the claim of identity made by the Supplicant.

Supplicant


A Supplicant is an entity that is being authenticated by an Authenticator. The Supplicant may be connected to the Authenticator at one end of a point-to-point LAN segment or 802.11 wireless link.



Switch or network device that enforces authentication policies

RADIUS server (or internal database)

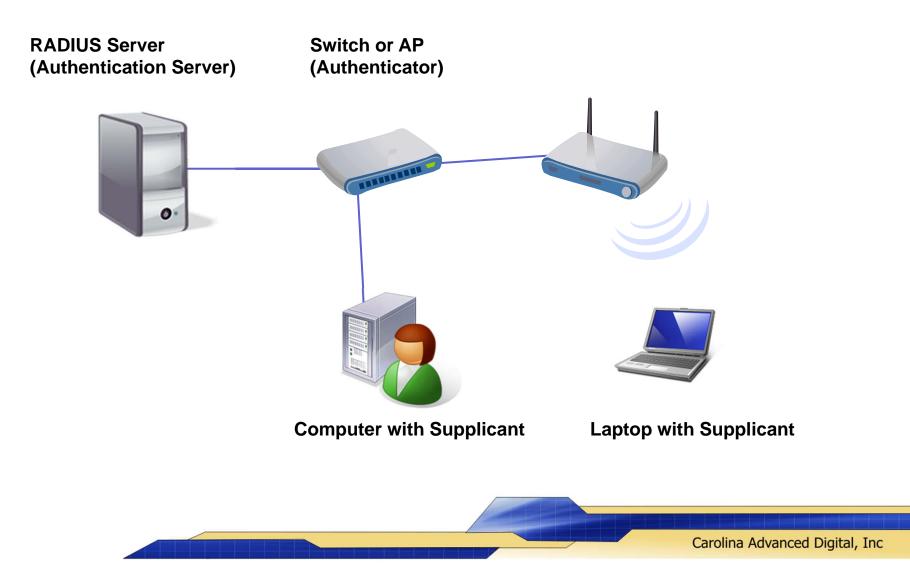
Software on device (computer or switch) that communicates via EAP to gain authorization



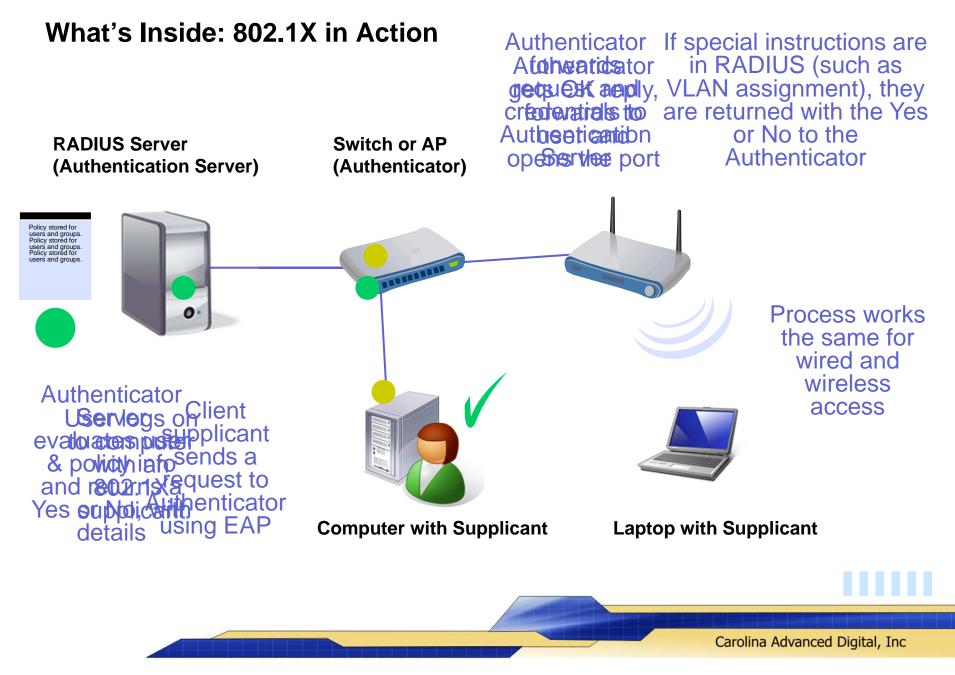




What's Inside: How 802.1X Works









What's Inside: It's All About the EAP

Just some EAPs...

•LEAP

•EAP-TLS

•EAP-MD5

•EAP-PSK

•EAP-TTLS

•EAP-IKEv2

•PEAP

PEAPv0/EAP-MSCHAPv2PEAPv1/EAP-GTC

•EAP-FAST

•EAP-SIM

•EAP-AKA

•Many more...

All of these communications happen via EAP (Extensible Authentication Protocol), as outlined in the 802.1X standard.

EAP is a universal authentication framework frequently used in wireless networks and Point-to-Point connections. Although the EAP protocol is designed for both wired and wireless authentication, it presents some unique advantages for wireless security.

Choosing the right EAP method for your environment is key. Some are popular, a few are standard, many are proprietary and they all have their quirks.





What's Inside: Supplicants

Some Supplicants

•Windows 2000 SP3+ •Mac OS

Cisco Secure Sevices
Client (formerly
MeetingHouse)
Juniper Odyssey
Access Client (formerly
by Funk)

•Alfa & Arris SecureW2 •Open1x (Linux) •WIRE1x (Modified Open1x for Windows & legacy)

Supplicants are the software on the device that's authenticating via 802.1X and may be on:

- -Computers, laptops, servers
- -Portable and handheld devices
- -Infrastructure, switches, APs
- -Devices without supplicants will use MAC Auth

Supplicants are available several ways:

- -Embedded/included in operating system
- -Purchased (typically licensed per device) -Open Source

Supplicant





What's Inside: Authentication Server

Popular RADIUS Servers

• Microsoft IAS (Included with Windows Server 200X)

•Juniper Steelbelted Radius (formerly by Funk)

• FreeRADIUS

• Cisco ACS (Access Control Server) Authentication Server in 802.1X is your RADIUS Server.

Most organizations have an authentication server in place, connected to a user database, such as Microsoft Active Directory.

When we get into implementation sections later, you'll see the importance of your Authentication Server and how it will affect your other 802.1X choices for supplicants and EAP methods.

RADIUS Server (Auth Server)





What's Inside: RADIUS Attributes

- User-Name
- NAS-IP-Address
- NAS-Port
- Service-Type
- Framed-Routing
- Filter-Id
- Framed-MTU
- Reply-Message
- Framed-Route
- State
- Class
- Vendor-Specific
- Session-Timeout
- Idle-Timeout
- Termination-Action
- Called-Station-ID
- Calling-Station-ID
- NAS-Identifier
- Proxy-State
- NAS-Port-Type
- Password-Retry
- Connect-Info
- EAP-Message
- Message-Authenticator
- NAS-Port-Id
- Tunnel-attributes

Your RADIUS server becomes your 802.1X Authentication Server and will require some tweaking of current settings.

In addition to the necessary configurations, there are also RADIUS attributes which may be set to customize the user experience, by returning messages, defining allowed connections or dynamically assigning VLANs.

Attributes used to customize a response from RADIUS:

Reply-Message: This attribute is used to indicate text which may be displayed to the user. Display properties vary based on supplicant used.

NAS-Port-Type: To limit the connection type allowed for a user. NAS-Port-Type values of Ethernet (15) Wireless - IEEE 802.11 (19), Token Ring (20) and FDDI (21) may be used in 802.1X.

Connect-Info: Can be used for information and QoS purposes, especially for wireless connections.

Tunnel Attributes: Used for dynamic VLAN assignments



What's Inside: MAC Auth and Web Auth

• MAC Auth Authentication based on device MAC addresses.

•Web Auth

Authentication via web browser interface. Mostly for guest users web auth is similar to hotel wireless logins.

• **802.1X** Authentication using a supplicant Although MAC Auth and Web Auth are not part of the 802.1X standard, they do use the same standard communication protocols and are closely related to and integrated with 802.1X functions.


The process of closing and opening ports and dynamically assigning VLANs is similar for MAC Auth and Web Auth as it is for 802.1X.



802.1X: Background, Theory & Implementation




Part III: Implementing 802.1X





Moving to 802.1X: Steps to a Successful Implementation

- 1. Evaluate Current Network Environment
- 2. Choose a Supplicant
- 3. Choose an EAP method
- 4. Choose/Configure your RADIUS Server
- 5. Configure your Switches and APs





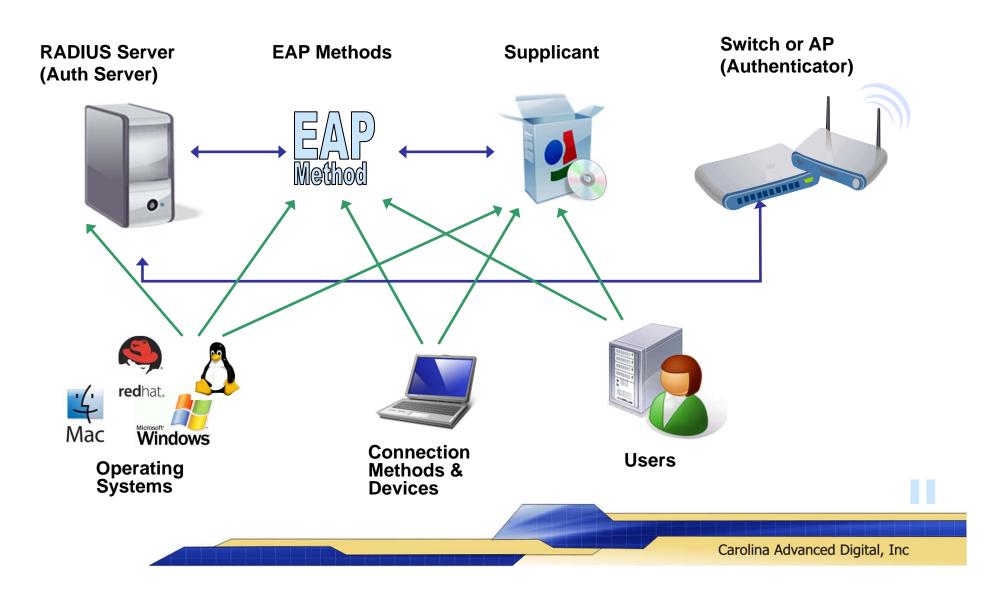
Moving to 802.1X: Considerations

- Identify Organizational Policies Get management blessing and align network policies with written policies
- **Operating systems on computers** Affects supplicants and EAP methods
- Users, Environment and Culture Does your environment have shared PCs, how long is average use time, are connections wired, wireless, or both
- Machine Logon Does your environment require machine logon capabilities for group policies?
- User Management
- Switches and Access Points Brands, interoperability, capability and management
- Authentication Server RADIUS type affects available EAP methods and compatible supplicants
- Access Policies 802.1X enforcement should be in line with written policies
- VLANs currently in place
- DHCP servers & scopes



Moving to 802.1X: Interactions







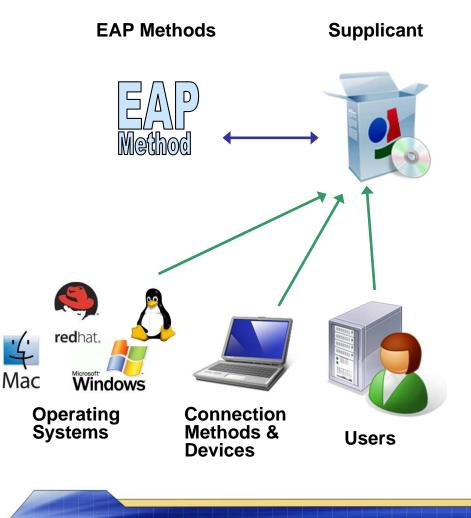
How To: Pick Supplicant(s)

Your chosen supplicant(s) should be compatible with the operating systems you're supporting.

Open-source supplicants are available for free and are often the most cost-effective choice for a mixed environment.

You may choose to use more than one supplicant, as long as the EAP methods are supported on both. Keep in mind this may cause some difficulties with user support.

Make sure your choice will support all your enterprise needs. Some supplicants, such as the Cisco Client, do not support machine logon, which is required for most AD enterprises with group policies.



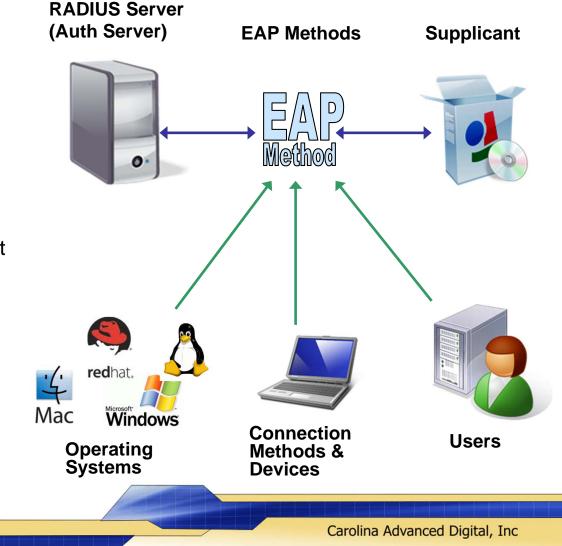


How To: Pick an EAP Method

Your chosen EAP method needs to be supported by your supplicant (which may be dependent on your OS) and your RADIUS server.

Choosing an open standard EAP type will ensure your system is interoperable and upgradeable.

EAP types require different authentication schemes, some require encryption key management and PKI infrastructure. Some are better suited for wired and some better suited for wireless.





Popular EAP Methods

method	common implementation	server	clients	authentication attributes	standard	deployment difficulty	wireless security
EAP-MD5	challenge-based password	none	***	←	RFC 1994 RFC 2284	* * * *	
EAP-TLS	certificate-based two-way authentication	*	*	\leftrightarrow	RFC 2716	****	****
EAP-TTLS	server auth via certificates; client auth via another method	*	TLS	\leftrightarrow	draft-ieft- pppext-eap- ttls-01.txt	***	* * * *
PEAP	server auth via certificates; client auth via another eap method	*	MS-CHAPv2 EAP-TLS EAP-GTC*	\leftrightarrow	IETF	* * * *	* * * * *
LEAP	two-way challenge-based password	***	***	\leftrightarrow	Proprietary	* * * *	• • • •
EAP-FAST*	certificate-based two-way Authentication*	*	PAC	\leftrightarrow	draft-cam- winget-eap- fast-03	* * * * * * * *	• • • • • •



How To: Configure Your RADIUS Server

-Based on Microsoft IAS RADIUS

-Add RADIUS clients (Authenticators, such as switches and APs) by IP or DNS


-Add remote access policy (select connection apply to selected group(s), choose EAP method)

- -Import server certificate (either x.509 from CA, or self-signed)
- -Enable remote access logging
- -In AD, enable Dial-in access

-Tweak policies for custom configurations (dynamic VLANs, group associations)

-With some authentication methods, it may be necessary to set store password using reversible encryption RADIUS Server (Auth Server)








How To: Configure Your Switches and APs

- -Switches and APs acting as 802.1X Authenticators must support 802.1X
- -Add RADIUS servers to authentication list
- -Setup RADIUS server shared secret(s)
- -Turn on 802.1X per port, or on the entire switch






802.1X: Background, Theory & Implementation




Part IV: 802.1X, NAC & IDM





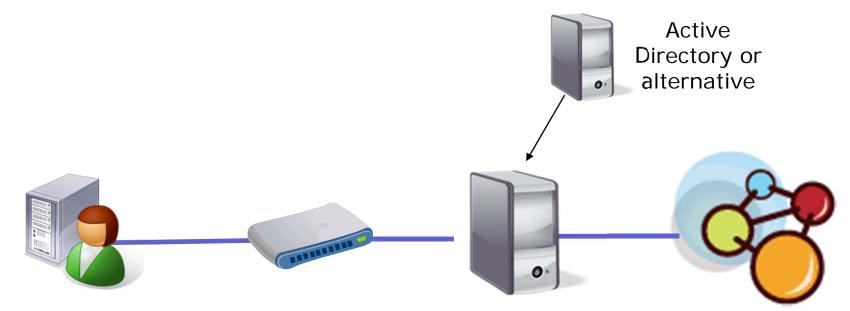
Back to... 802.1X and 'NAC'

- 802.1X, just one 'A'. Because 802.1X leverages RADIUS servers, which are authentication, authorization, and accounting (AAA) servers, 802.1X is sometimes assumed to provide all three functions. In reality, 802.1X provides only the authentication piece.
- NAC vs NAC. Adding to the confusion is the inconsistent use of the "NAC" acronym within the industry. Some vendors and research firms use it to refer to **network** admission control, a fairly narrow function, while others use it to refer to **network** access control, a much broader set of functions that includes controlling what users do once they're authenticated and on the network.
- 802.1X is a standard method for port-based **network admission control**. User credentials (such as a password, one-time token, or digital certificate) must be validated before a physical LAN port or wireless access point can be used for network access.
- NAC (Network Access Control) builds on 802.1X to provide health and compliance checks prior to connection, policy-based resource control and continuous health and behavior monitoring as well as policy enforcement while connected.






Access Control Example: 802.1X and ProCurve IDM



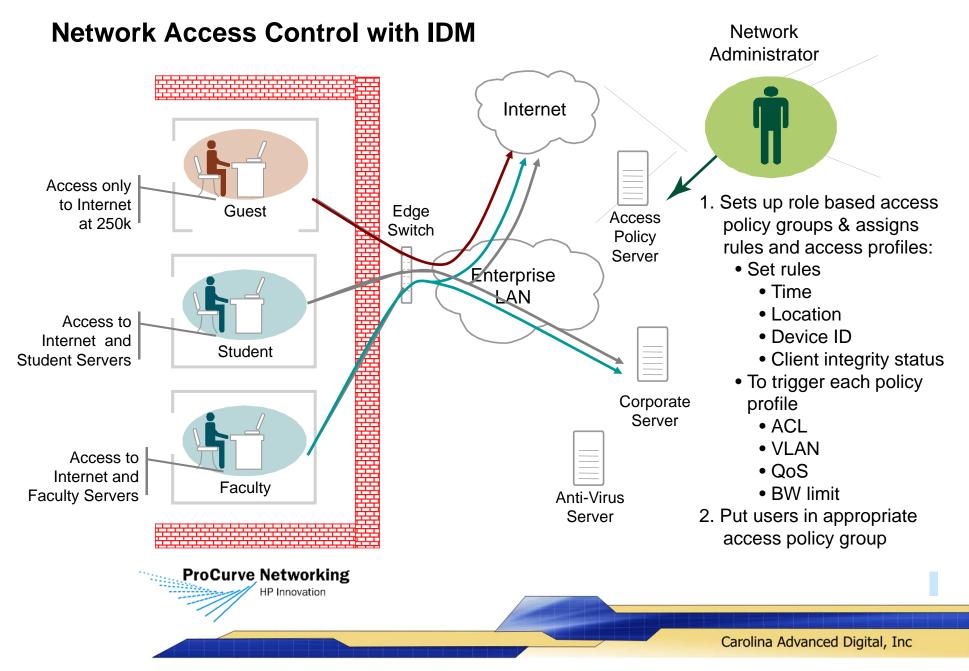
802.1x Client Supplicant or Web/MAC Auth ProCurve Switch 802.1x Enforcement with VLAN quarantine, ID based NW configuration and Virus Throttling

ProCurve IDM policy engine working with Radius Server Network is customized for each User via IDM



802.1X: Background, Theory & Implementation




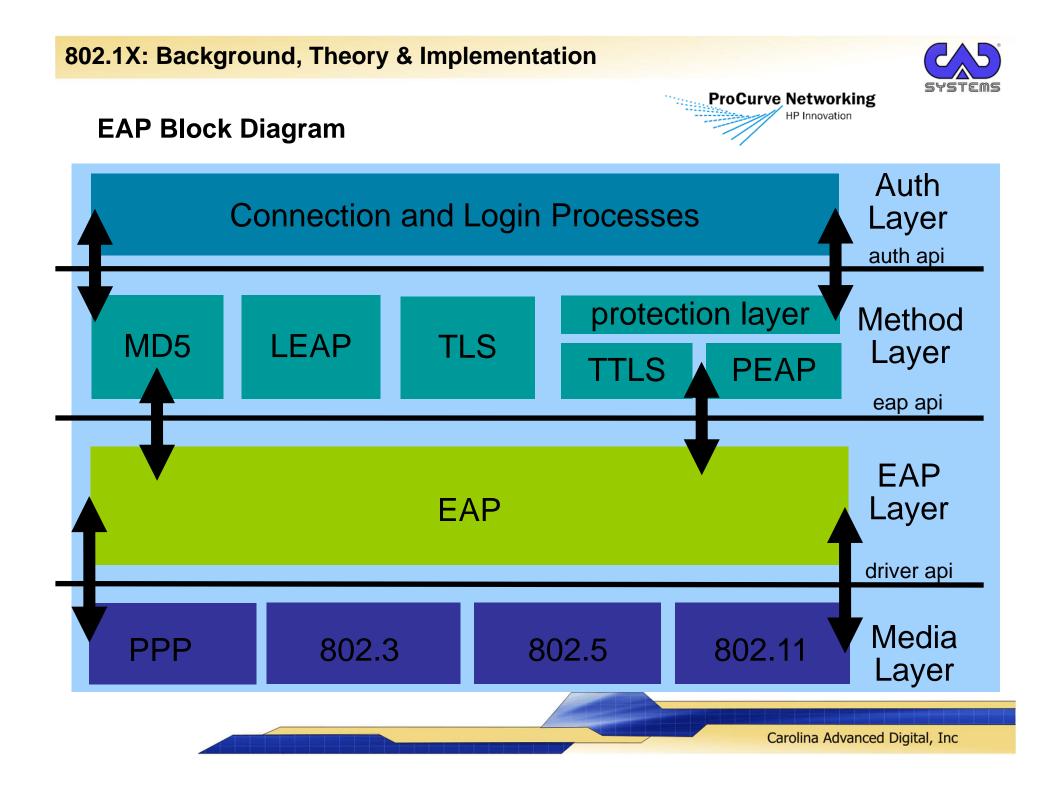


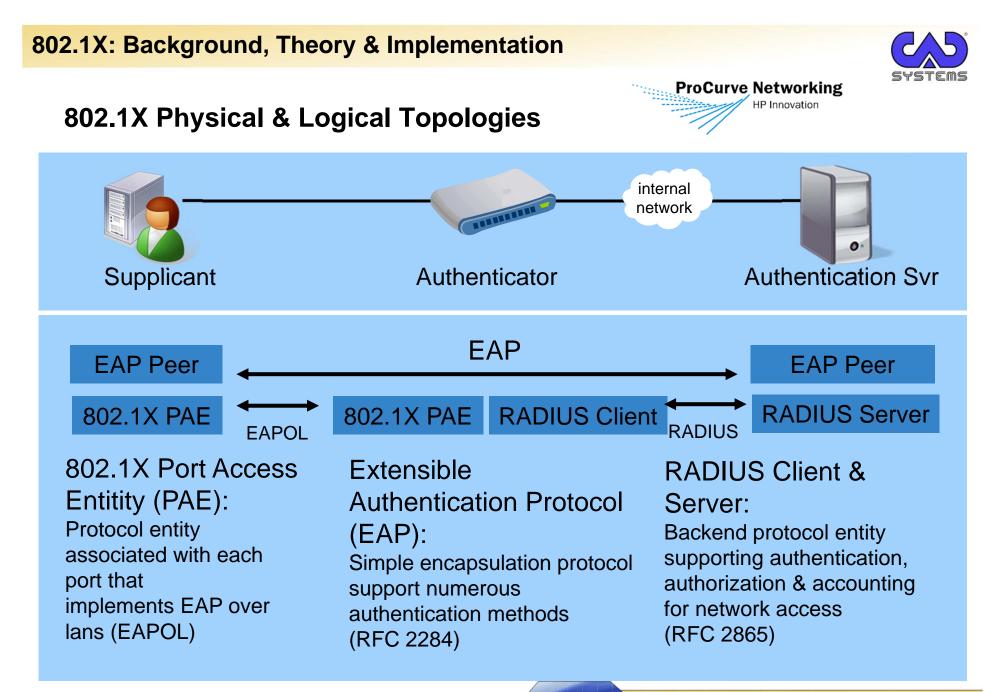
802.1X: Background, Theory & Implementation

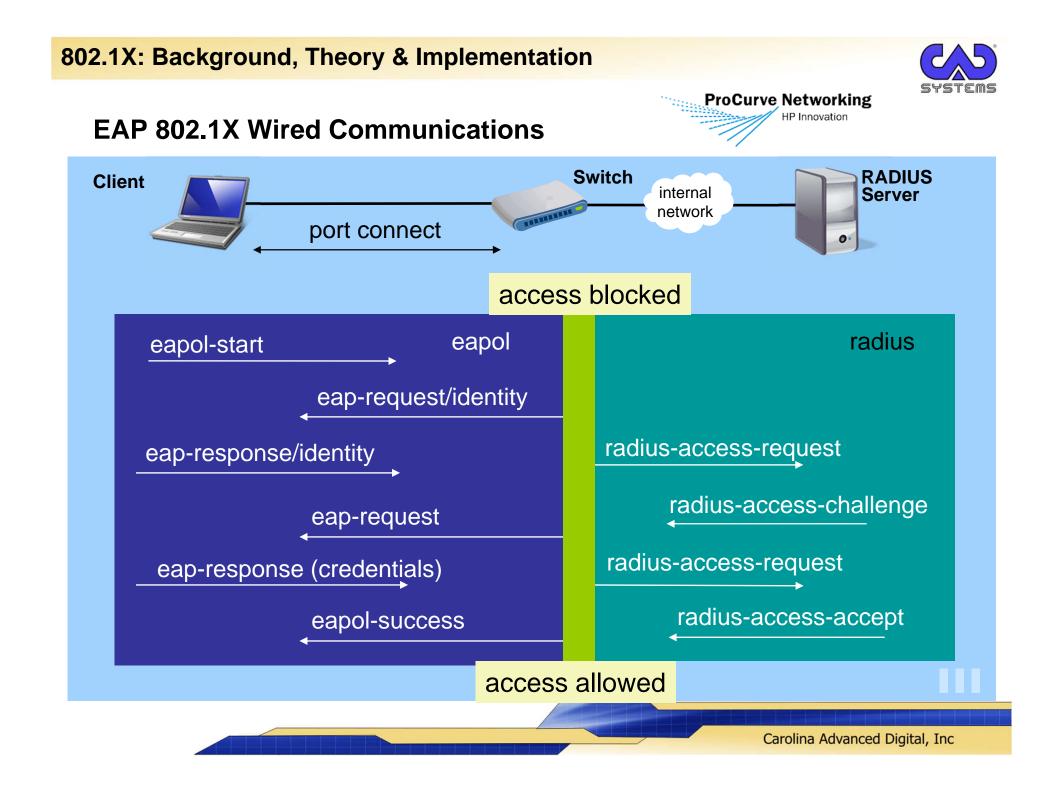


Part V: Technical Review












Recap of 802.1X Benefits

802.1X will help you...

- •Prevent unauthorized access to the network
- •Extend physical security to each port
- •Protect the network from malicious users and propagation of traffic
- •Create a 'trusted infrastructure'
- •Eliminate rogue APs, unauthorized switches
- •Increase security and flexibility with dynamic VLAN assignment
- •Enhanced wireless security
- •Stop broadcast storms from loops
- •Provide a means for compliance reporting
- •Ease interoperability with a variety of other security software and hardware solutions





Thank You

Questions or Comments? Contact:

Jennifer Jabbusch, CAD jj@cadinc.com

Neal Hamilton, ProCurve by HP neal.hamilton@hp.com

Mike McPherson, ProCurve by HP mcpherson@hp.com

