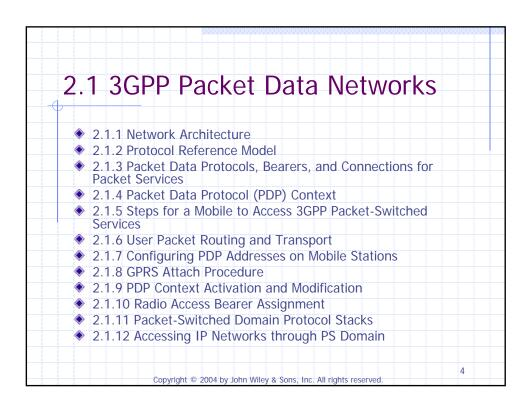
## Chapter 2: Wireless IP Network Architectures Jyh-Cheng Chen and Tao Zhang IP-Based Next-Generation Wireless Networks Published by John Wiley & Sons, Inc. January 2004

Copyright © 2004 by John Wiley & Sons, Inc. All rights re

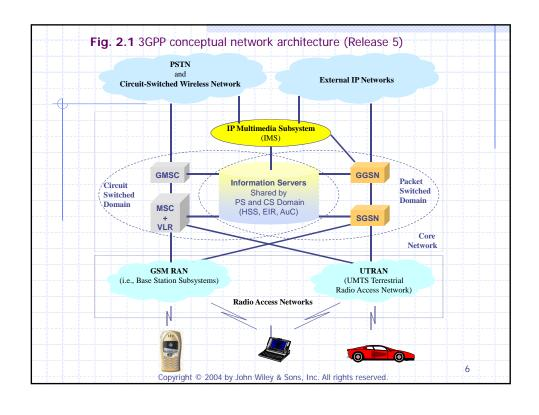
This material is protected under all Copyright Laws as they currently exist.

© 2004 Jyh-Cheng Chen and Tao Zhang, and John Wiley & Sons, Inc. All rights reserved. Notwithstanding user's ability to use and modify the PowerPoint Slides, it is understood that the original version of these slides, as well as any and all modifications thereof, and all corresponding copyrights, shall at all times remain the property of Jyh-Cheng Chen and Tao Zhang, and John Wiley & Sons, Inc.

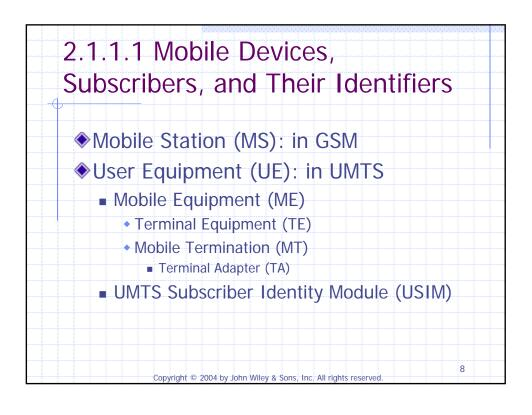
## Outline 2.1 3GPP Packet Data Networks 2.2 3GPP2 Packet Data Networks 2.3 MWIF All-IP Mobile Networks Copyright © 2004 by John Wiley & Sons, Inc. All rights reserved.

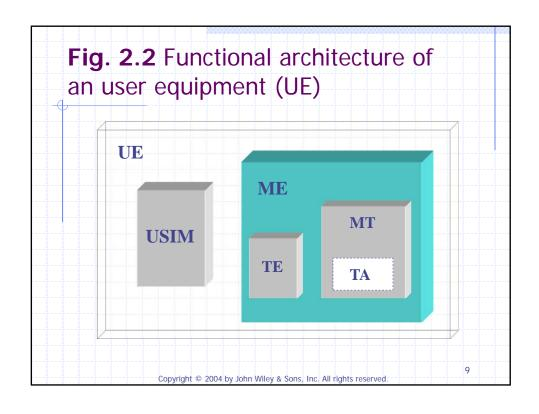



## 2.1.1 Network Architecture Public Land Mobile Network (PLMN): a public network administrated by a single network operator for providing land mobile services Radio Access Networks (RANs) GSM/EDGE RAN (GERAN) UMTS Terrestrial RAN (UTRAN) Broadband Radio Access Networks (BRANs) Core Network (CN) Circuit-Switched (CS) Domain Packet-Switched (PS) Domain Packet-Switched (PS) Domain IP Multimedia Subsystem (IMS) Information Servers

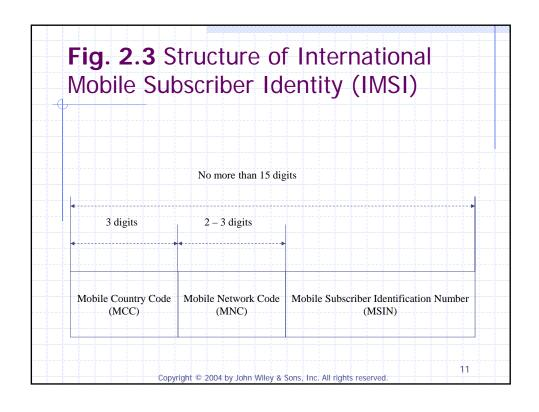


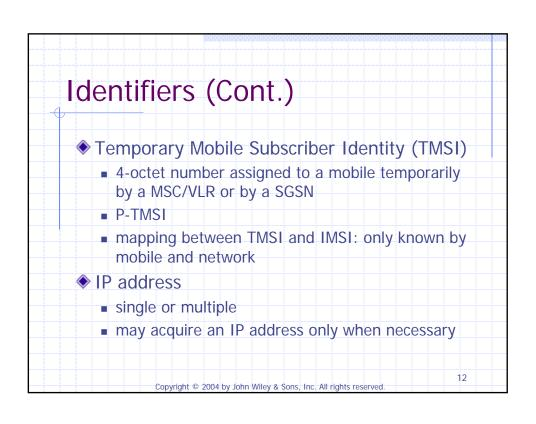
## GERAN and UTRAN ■ Base Station Subsystem (BSS) ■ Base Transceiver Station (BTS) ■ Base Station Controller (BSC) ■ UTRAN ■ Radio Network Subsystem (RNS) ■ Node B ■ Radio Network Controller (RNC)











## 2.1.1.2 Circuit-Switched Domain in Core Network

- ◆Mobile-services Switching Center (MSC)
- Gateway MSC (GMSC)
- Visitor Location Register (VLR)
- Home Subscriber Server (HSS), Equipment Identity Register (EIR), and Authentication Center (AuC)

Copyright © 2004 by John Wiley & Sons, Inc. All rights reserved

13

## Switching vs. Call Control

- MSC Server: call control and mobility management
- CS Media Gateway (CS-MGW): circuit switching, media conversion, payload processing (e.g., echo canceller, codec), payload transport

Copyright © 2004 by John Wiley & Sons, Inc. All rights reserved

## 2.1.1.3 Packet-Switched Domain in the Core Network

- Network access control: registration, authentication and authorization, admission control, message filtering, usage data collection
- Packet routing and transport: route user packets toward their destinations
- Mobility management: tracking the locations of mobile terminals, initiating paging, maintaining up-to-date routes

Copyright © 2004 by John Wiley & Sons, Inc. All rights reserved.

15

### Serving GPRS Support Node (SGSN)

- Access control
- Location management: track the locations of mobiles; may report the location information to the HLR
- Route management: maintain and relay user traffic between the mobile and the GGSN
- Paging: initiating paging to idle mobiles
- Interface with service control platforms: contact point with CAMEL (Customized Applications for Mobile Enhanced Logic)

Copyright © 2004 by John Wiley & Sons, Inc. All rights reserved.

### Gateway GPRS Support Node (GGSN)

- Packet routing and forwarding center: all user packets to and from a mobile in a PLMN will be sent first to a GGSN (refer to as the mobile's serving GGSN)
- Route and mobility management: maintain a route to the SGSN that is currently serving a mobile and uses the route to exchange the user traffic with the SGSN

Convright © 2004 by John Wiley & Sons, Inc. All rights reserved

17

### Identifiers of SGSN and GGSN

- ♦ IP address
  - may be private IP address
- SGSN Number and GGSN Number
  - used primarily with non-IP protocols, e.g.,
     MAP or other SS7-based protocols

Copyright © 2004 by John Wiley & Sons, Inc. All rights reserved

### 2.1.1.4 IP Multimedia Subsystem

- Release 5 introduced the IP Multimedia Subsystem (IMS)
- Support real-time voice and multimedia IP services
- Use the Session Initiation Protocol (SIP) for signaling and session control for all real-time multimedia services
- Will be discussed in Chapter 3

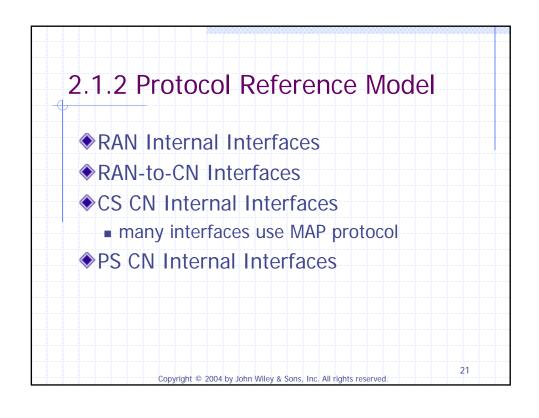
Copyright © 2004 by John Wiley & Sons, Inc. All rights reserved

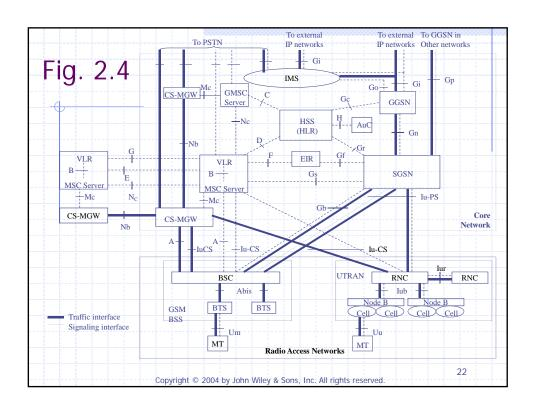
19


### 2.1.1.5 Information Servers

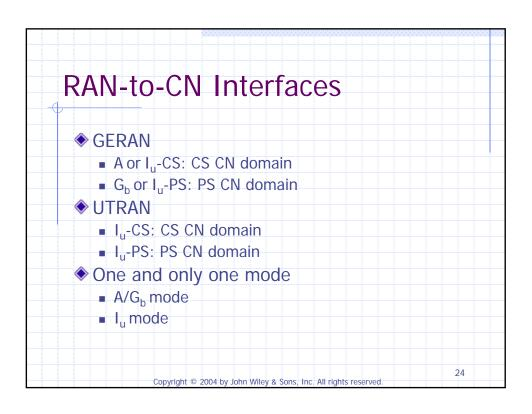
- Shared by CS and PS domains
- Home Subscriber Server (HSS)
  - master logical database
  - maintain user subscription information to control network services
  - Home Location Registrar (HLR): main component of HSS which maintains users' identities, locations, and service subscription information
- Authentication Center (AuC)
  - maintain information to authenticate each user and to encrypt the communication
  - accessed by the HSS
- Equipment Identity Register (EIR)
  - maintain IMEIs of the subscribers

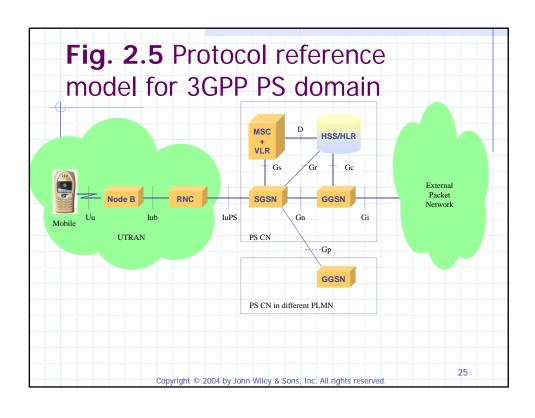
Copyright © 2004 by John Wiley & Sons, Inc. All rights reserved

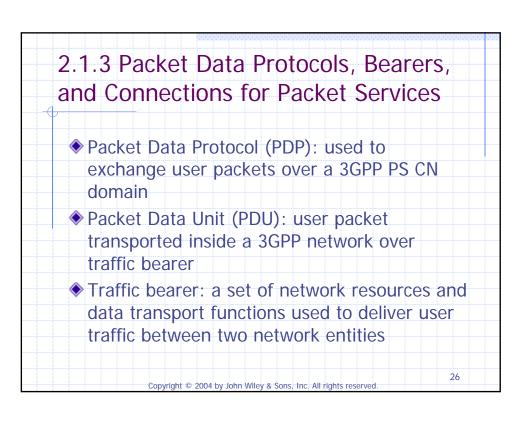


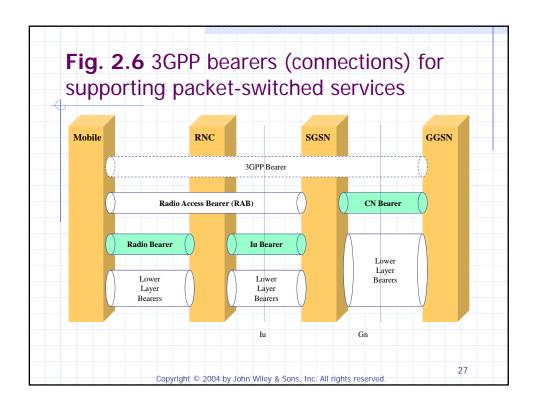




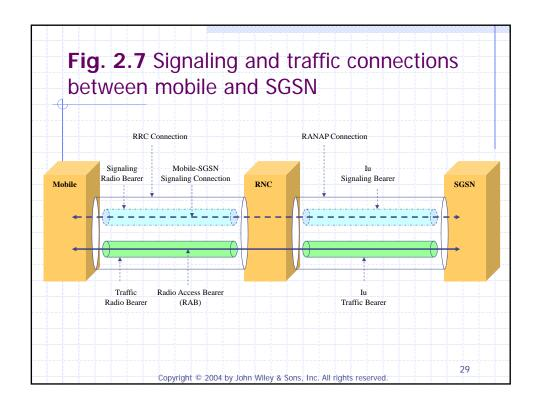


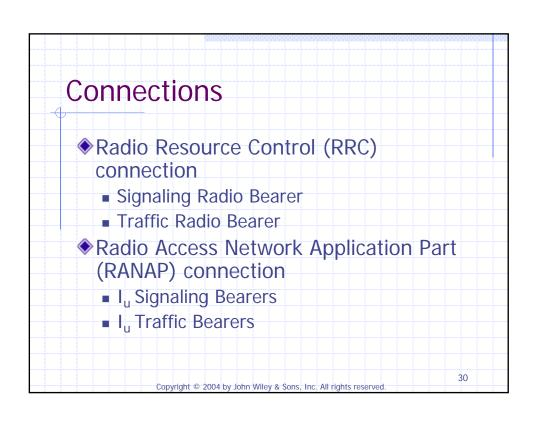






# Separation of Bearers The (Traffic) Radio Bearers, I<sub>u</sub> (Traffic) Bearers, Radio Access Bearers, and CN Bearers are managed by different protocols and procedures. allows different protocols and procedures to be used; evolve with less dependency on each other facilitates mobility management Copyright © 2004 by John Wiley & Sons, Inc. All rights reserved.





### 2.1.4 Packet Data Protocol (PDP) Context

- A set of information that the network uses to determine how to forward user packets destined to and originated from a particular PDP address
- Contain the following main information
  - PDP Address
  - Routing Information: identifiers of tunnels and Access Point Name (APN)
  - Quality of Service (QoS) Profiles: QoS Profile Subscribed, QoS Profile Requested, QoS Profile Negotiated

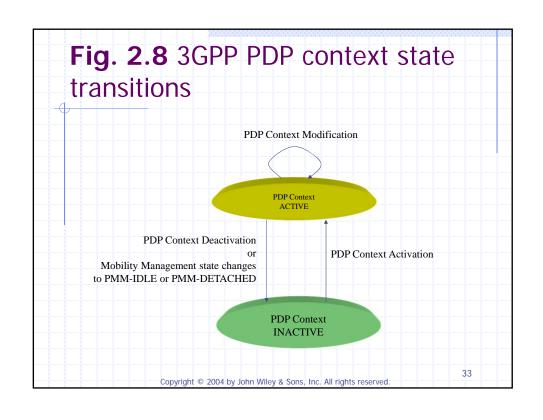
Copyright © 2004 by John Wiley & Sons, Inc. All rights reserved

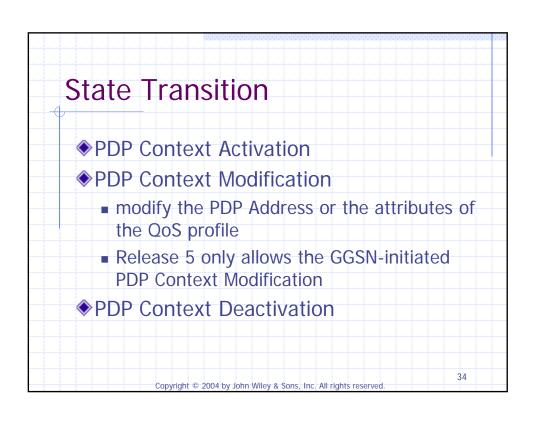
31

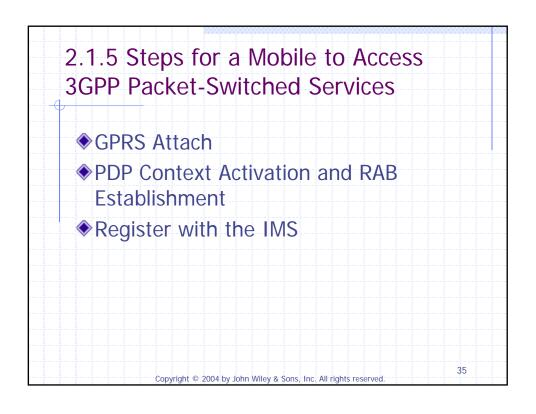
### **PDP States**

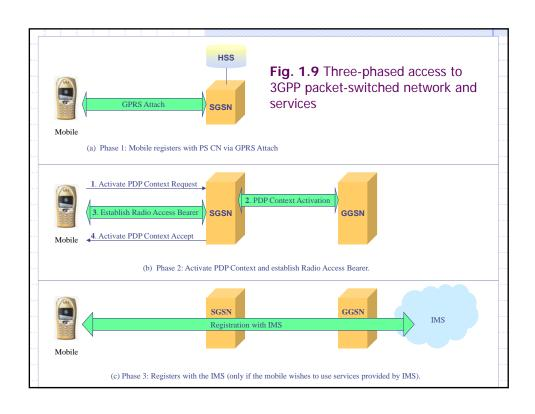
- ACTIVE state
  - contains update-to-date information for forwarding PDP packets between the mobile and the GGSN
  - RABs may be established only when there are user packets
- INACTIVE state
  - may contain a valid PDP address, but will not contain valid routing and mapping information needed to determine how to process PDP packets
  - no user data can be transferred
  - changing location of a mobile user will not cause an update for the PDP context
  - If a GGSN has user packets to send to a mobile, the GGSN may use Network-requested PDP Context Activation procedure to change the PDP context of the destination mobile into ACTIVE state.
  - The GGSN may also discard packets destined to a mobile if the corresponding PDP context is in INACTIVE state.

Copyright © 2004 by John Wiley & Sons, Inc. All rights reserved.









### **GPRS Attach**

- A mobile registers with SGSN.
- A mobile provides its identity and service requirements to the SGSN and will be authenticated and authorized by the SGSN.
- Establish a Mobility Management Context on the mobile, in the RAN, and on the SGSN. This allows the RAN and the SGSN to track the mobile's location.
- Establish a signaling connection between the mobile and the SGSN. The mobile and the SGSN use this signaling connection to exchange signaling and control messages needed to perform the GPRS Attach procedure.
- Allow the mobile to access some services provided by the SGSN. Such services include sending and receiving SMS messages and being paged by the SGSN.

Copyright © 2004 by John Wiley & Sons, Inc. All rights reserved

37

## PDP Context Activation and RAB Establishment

- A mobile can request the network to establish and activate a PDP Context for its PDP address after the mobile has performed GPRS Attach successfully.
- A successful PDP context activation will trigger the PS CN domain to establish the CN Bearer and the RAB.
- A mobile will be able to send and receive user packets over the PS CN domain.

Copyright © 2004 by John Wiley & Sons, Inc. All rights reserved

## Register with the IMS

- When a mobile wishes to use the IP-based real-time voice or multimedia services provided by the IMS, the mobile needs to perform registration with the IMS.
- SIP registration procedure is used for a user to register with the IMS.
- Will be described in detail in Chapter 3

Copyright © 2004 by John Wiley & Sons, Inc. All rights reserved

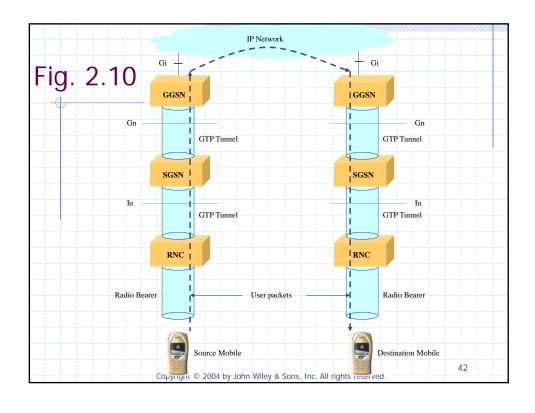
39

## 2.1.6 User Packet Routing and Transport

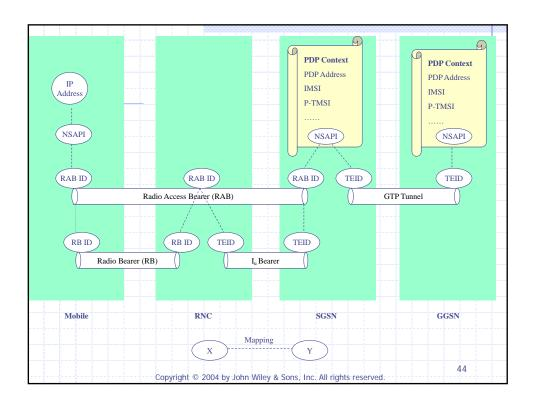
- Inside the PS CN domain, IP is the main protocol for transporting user packets between network nods.
- ◆IP is used for routing between GGSNs.
- Routing of user packets between SGSN and GGSN is based on GPRS-specific protocols and procedures.

Copyright © 2004 by John Wiley & Sons, Inc. All rights reserved

## Packet Routing Substitute of the state of



## Mapping between Identifiers Packets addressed to the PDP address are delivered by the lower protocol to the IP layer through the Service Access Point. ■ identified by a Network-layer Service Access Point Identifier (NSAPI) ■ a unique NAPSI is used for each IP address Tunnel Endpoint Identifier (TEID) ■ exchanged during tunnel setup process Radio Access Bearer Identifier (RAB ID) ◆ Radio Bearer Identifier (RB ID)



## 2.1.7 Configuring PDP Addresses on Mobile Stations

- Use a static PDP address assigned by the visited 3GPP network
- Use a static PDP address assigned by an external IP network
- Acquire a PDP address dynamically from the visited 3GPP network
- Acquire a PDP address dynamically from an external IP network

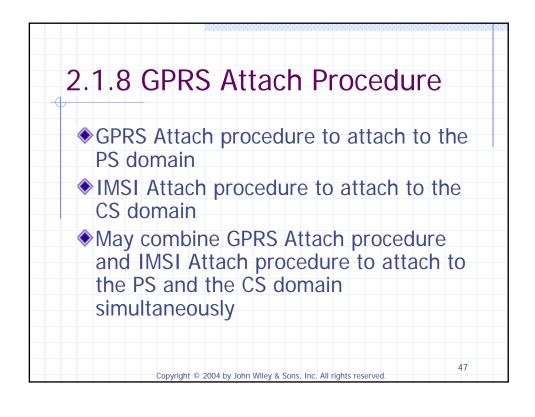
Copyright © 2004 by John Wiley & Sons, Inc. All rights reserved

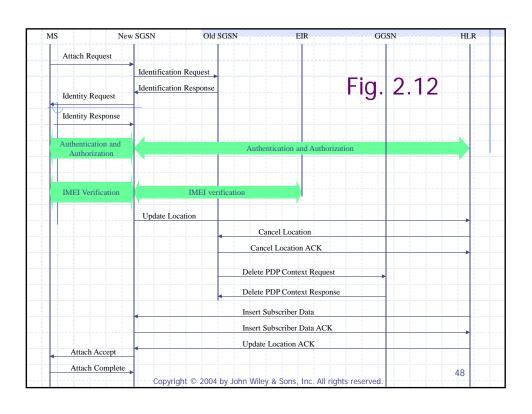
45

### Dynamic PDP Address from an External IP Network

- The visited PS domain first activates a PDP context without a PDP address for the mobile.
- The visited PS CN will not forward other user packets to or from the mobile before a valid PDP address is added to the mobile's PDP context.
- The mobile's serving GGSN in the visited network will have to learn the PDP address assigned to the mobile.

Copyright © 2004 by John Wiley & Sons, Inc. All rights reserved.





## Attach Request

- Identifiers of the mobile: P-TMSI or its IMSI, but not both
- P-TMSI Signature:
  - 3-octet number assigned to the mobile by the SGSN that assigned the P-TMSI
  - used by the SGSNs to authenticate a P-TMSI
  - can also be used by the mobile to authenticate the network node that is assigning the P-TMSI
- Attach Type: indicate whether the Attach Request is for GPRS Attach only, GPRS Attach while already IMSI attached, or combined GPRS/IMSI Attach
- Location information: Routing Area Identity (RAI) (will be discussed in more detail in Chapter 4)

Copyright © 2004 by John Wiley & Sons, Inc. All rights reserved

49

## 2.1.9 PDP Context Activation and Modification

- PDP Address allocation: The network allocates an PDP address to the mobile if needed.
- CN Bearer Establishment: The network creates and activates the PDP context on GGSN and SGSN and establishes all the necessary bearers between SGSN and GGSN for transporting user and signaling traffic for the activated PDP context.
- RAB Assignment: The network establishes the Radio Access Bearers to carry user traffic.

Copyright © 2004 by John Wiley & Sons, Inc. All rights reserved

## 2.1.9 PDP Context Activation and Modification (Cont.)

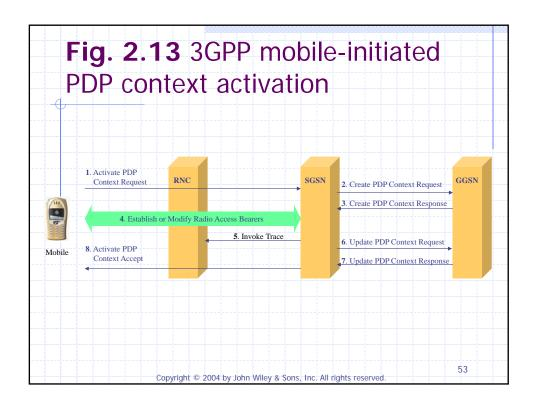
- ◆2.1.9.1 Mobile-Initiated PDP Context Activation and Modification
- 2.1.9.2 Network-Requested PDP Context Activation
- ◆2.1.9.3 PDP Context Modification

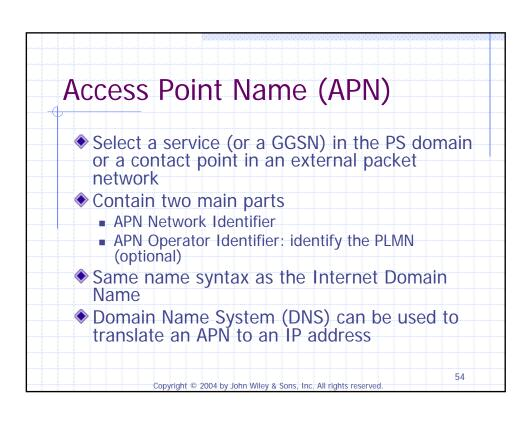
Copyright © 2004 by John Wiley & Sons, Inc. All rights reserved

## 2.1.9.1 Mobile-Initiated PDP Context Activation and Modification

- Activate PDP Context Request
  - PDP Address: either 0.0.0.0 or specified by the mobile
  - Network-layer Service Access Point Identifier (NSAPI)
  - PDP Type
  - Access Point Name (APN)
  - QoS Requested
  - PDP Configuration Options: optional PDP parameters directly with GGSN

Copyright © 2004 by John Wiley & Sons, Inc. All rights reserved.





## Create PDP Context Request

- NSAPI: copied from Activate PDP Context Request
- PDP Type: copied from Activate PDP Context Request
- PDP Address: from the Activate PDP Context Request message
- APN: selected by SGSN
- QoS negotiated: QoS profile the SGSN agrees to support
- Tunnel Endpoint Identifier (TEID): created by SGSN based on mobile's IMSI and on the NSAPI in the Activate PDP Context Request
- Selection Mode: whether the APN was subscribed by mobile or selected by SGSN
- Charging Characteristics: what kind of charging the PDP context is liable for
- PDP Configuration Options: copied from the Activate PDP Context Request

Copyright © 2004 by John Wiley & Sons, Inc. All rights reserved

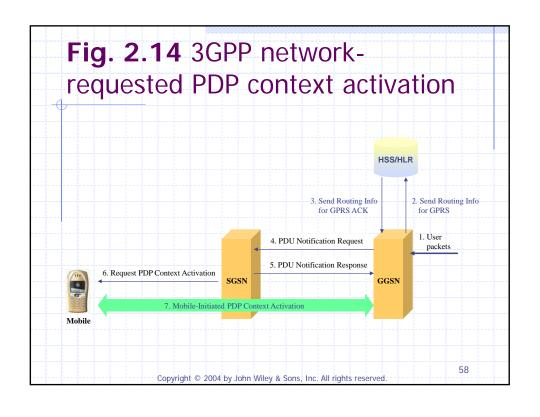
55

## Create PDP Context Response

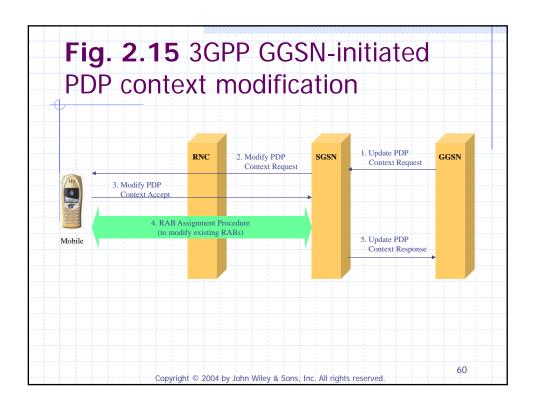
- TEID: to identify the GGSN side of the GTP tunnel
- PDP Address:
  - a PDP address assigned by the GGSN
  - 0.0.0.0 if the mobile asks to acquire from an external network
- QoS Negotiated: QoS profile agreed by the GGSN
- PDP Configuration Options: relayed by intermediate nodes transparently to the mobile

Copyright © 2004 by John Wiley & Sons, Inc. All rights reserved.

# 2.1.9.2 Network-Requested PDP Context Activation • GGSN must have static information about the PDP address • For example, the GGSN needs to know the mobile's IMSI in order to query the HLR • A Request PDP Context Activation message to the mobile to instruct the mobile to start the Mobile-initiated PDP Context Activation procedure described in Figure 2.13



# 2.1.9.3 PDP Context Modification Active PDP context can be modified PDP address: only a GGSN can initiate the process to modify the PDP address in an active PDP context QoS profiles: can be initiated by the mobile, GGSN, SGSN, or the RAN



## **Update PDP Context Request**

- TEID: identify the SGSN end of the GTP tunnel
- NSAPI: identify the PDP context to be modified
- PDP Address: a new PDP address if the GGSN wishes to modify the PDP Address (optional)
- QoS Requested: new QoS profile suggested by the GGSN

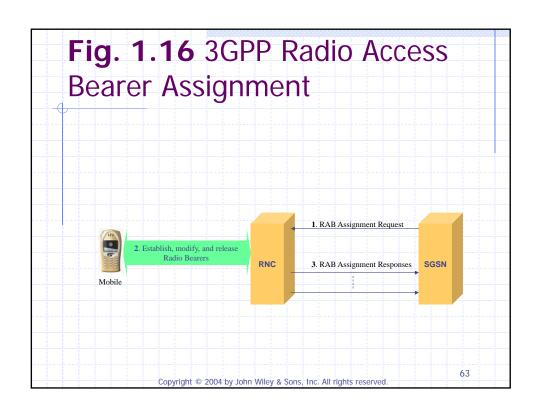
Copyright © 2004 by John Wiley & Sons, Inc. All rights reserved

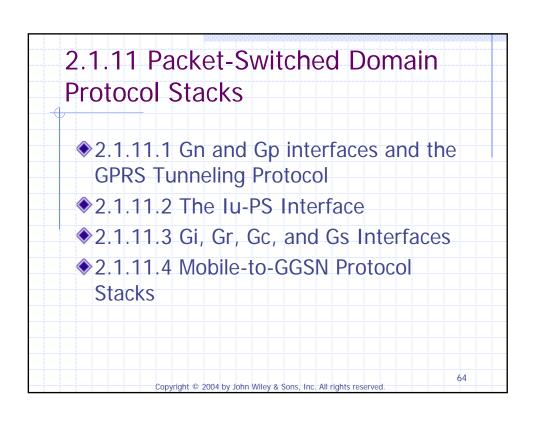
61

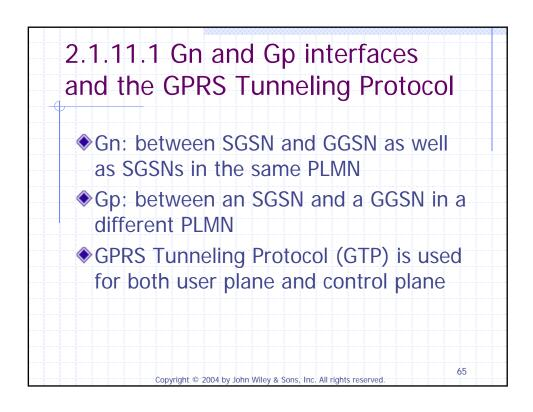
## 2.1.10 Radio Access Bearer Assignment


- RAB Assignment: assignment, modification and release of RAB
- ◆ In R5, can only be initiated by the network
  - initiated by the SGSN upon triggered by other network entities in the CN or the RAN
- Radio Resource Control (RRC) protocol will be used to establish, maintain, and release the Radio Bearers
- SGSN negotiates with the RAN about the QoS profile for the mobile

Copyright © 2004 by John Wiley & Sons, Inc. All rights reserved









## GPRS Tunneling Protocol (GTP)

- GTP-C: manage (create, modify, and release) GTP-U tunnels, manage PDP contexts, location management, and mobility management
  - multiple PDP contexts with the same PDP address will share a common GTP-C tunnel
- GTP-U: establish and manage GTP tunnels used to tunnel user packets
  - one GTP-U tunnel between SGSN and GGSN will be established for every active PDP context

Copyright © 2004 by John Wiley & Sons, Inc. All rights reserved


67

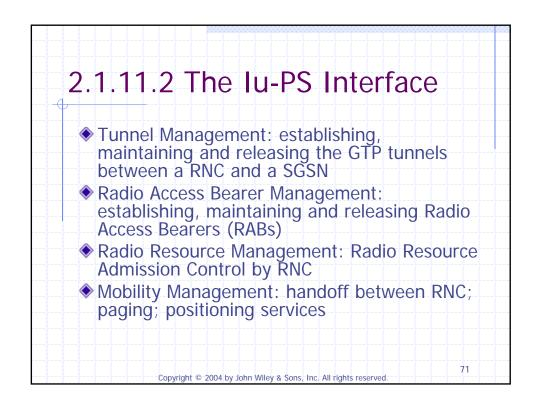
## **GTP Messages**


- Tunnel Management: activate, modify and remove PDP Contexts and their associated GTP tunnels
- Location Management: used by a GGSN to retrieve location information from the HLR
- Mobility Management: used between SGSNs to transfer mobility related information
- Path Management: used by a node to determine if a peer node is alive and to inform the peer node of what GTP header extensions it can support

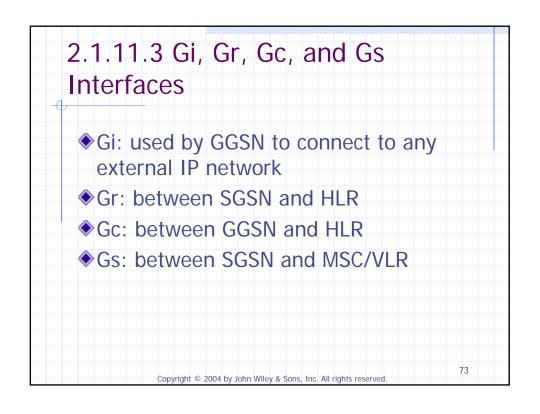
Copyright © 2004 by John Wiley & Sons, Inc. All rights reserved

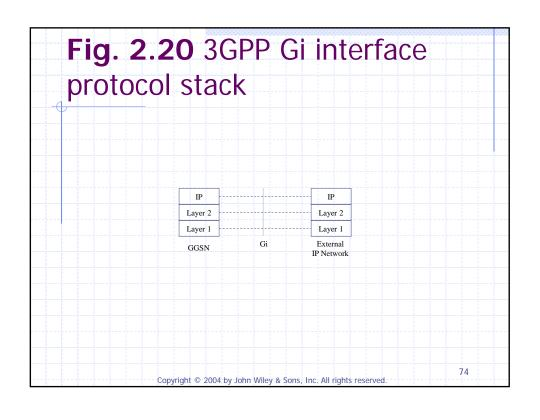
## ◆ Version: 1 for the current version ♦ PT (Protocol Type): for 3GPP CN or GPRS/GSM ♦ E (Extension header Flag): indicates whether the Next Extension Header is present ♦ S (Sequence Number flag): indicates if the Sequence Number field is present ♦ PN (N-PDU Number Flag): indicates whether the N-PDU Number field is present ♦ Message Type: indicates the type of the GTP message ♦ N-PDU Number: used in inter-SGSN Routing Area Update procedure and some inter-system handoff procedures for coordinating data transmission between a mobile terminal and a SGSN

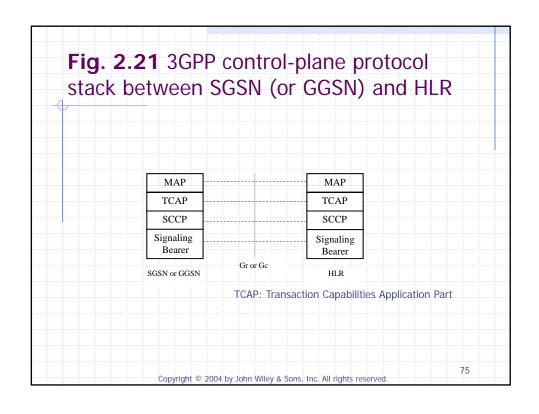


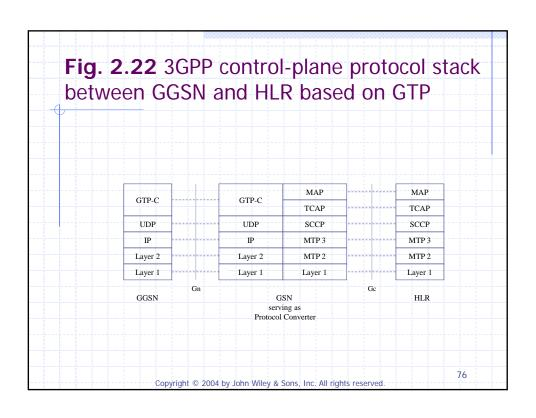


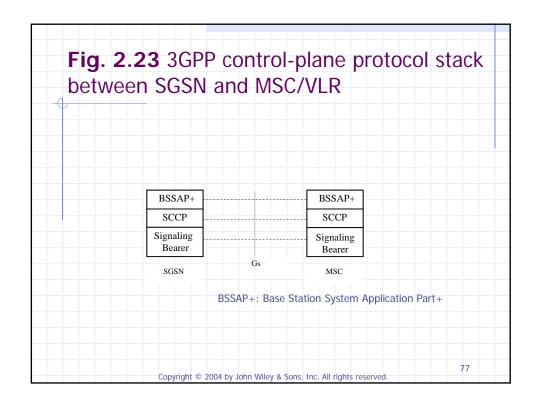


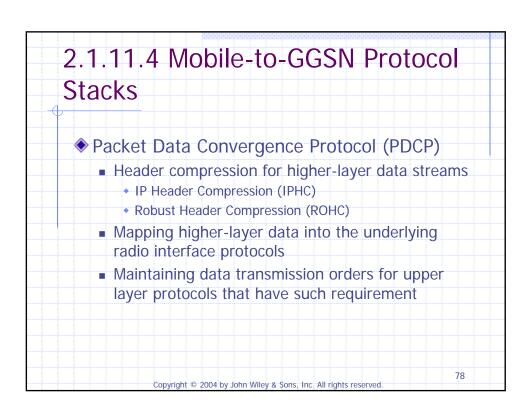


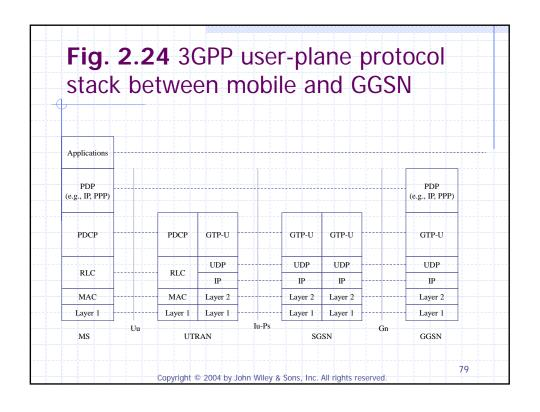


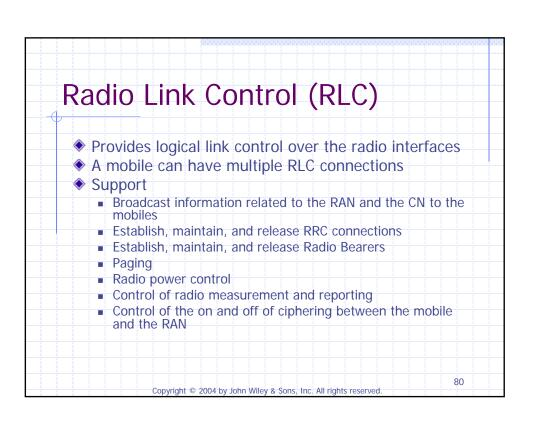


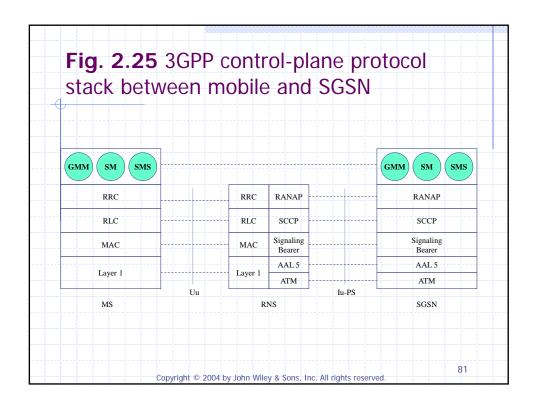






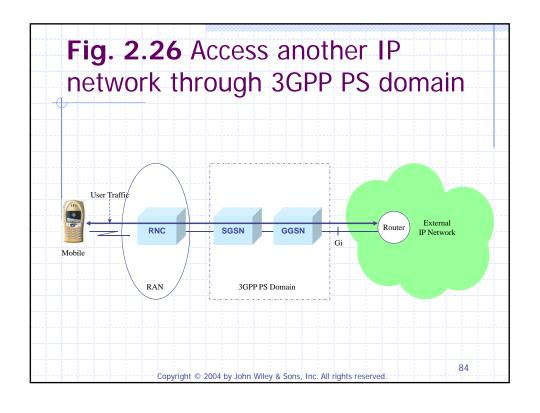








# 2.1.12 Accessing IP Networks through PS Domain \*User registration (e.g., authentication and authorization) with the external IP network \*Dynamic assignment of IP addresses to the mobile by the external IP network \*Encryption of user data transported between the mobile and the external IP network



## Transparent Access vs. Non-transparent Access

- Transparent Access: The GGSN does not participate in any interaction between the mobile and the external IP network except transporting user packets.
- Non-transparent Access: The GGSN participates in at least one of the interactions between the mobile and the external IP network described above.

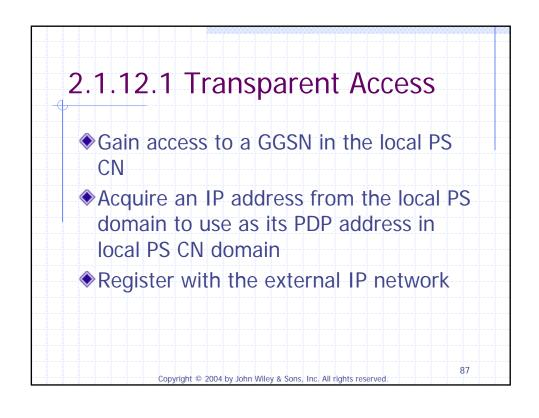
Copyright © 2004 by John Wiley & Sons, Inc. All rights reserved

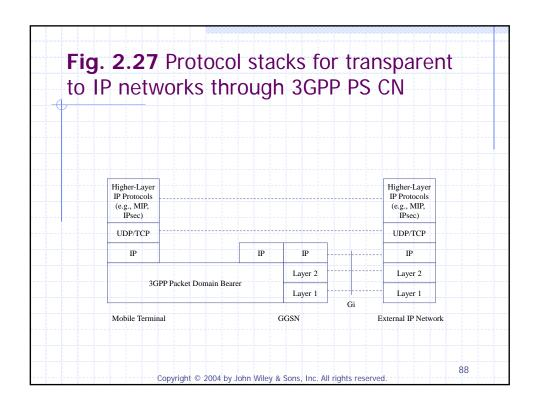
85

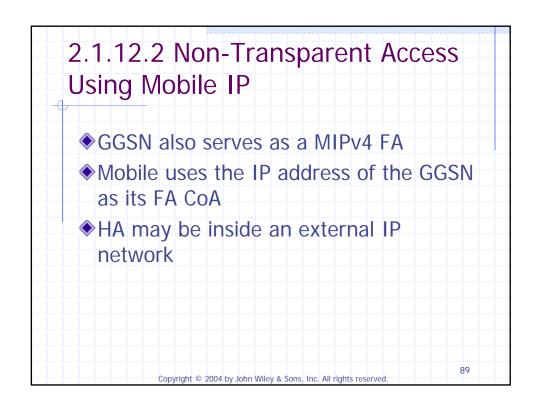
## 2.1.12 Accessing IP Networks through PS Domain

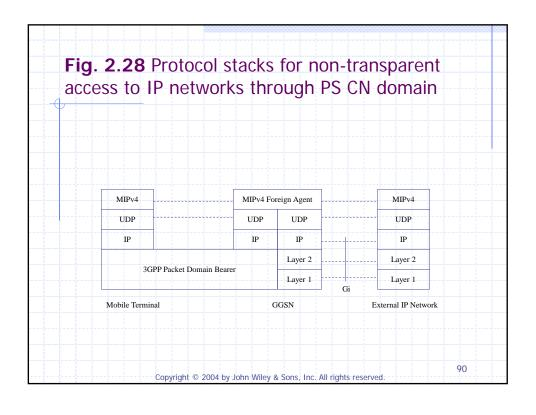
- ◆2.1.12.1 Transparent Access
- ◆2.1.12.2 Non-Transparent Access Using Mobile IP
- 2.1.12.3 Acquiring IP Address
   Dynamically Using DHCP from an External Network
- ◆2.1.12.4 Dial-up Access Using PPP

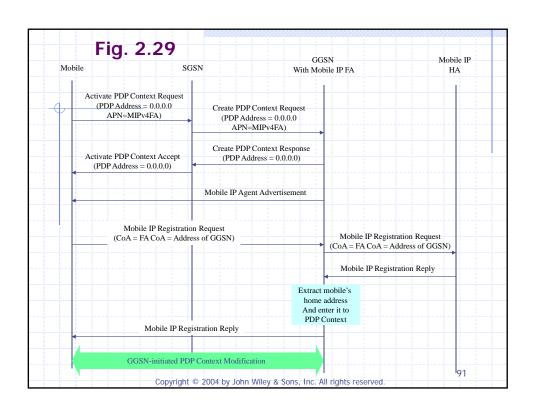
Copyright © 2004 by John Wiley & Sons, Inc. All rights reserved

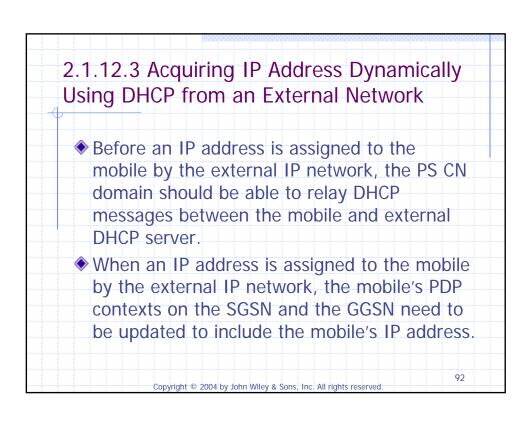


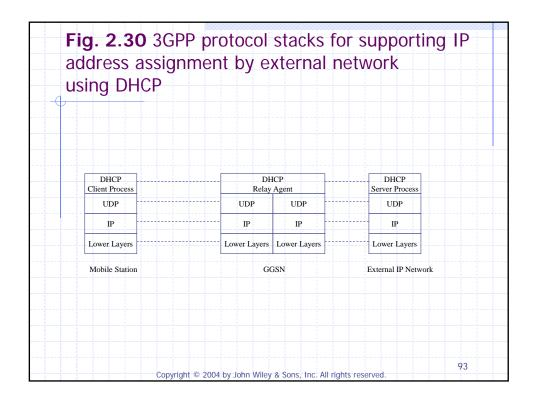


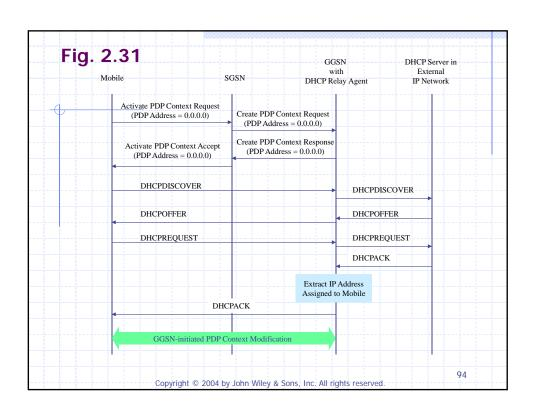


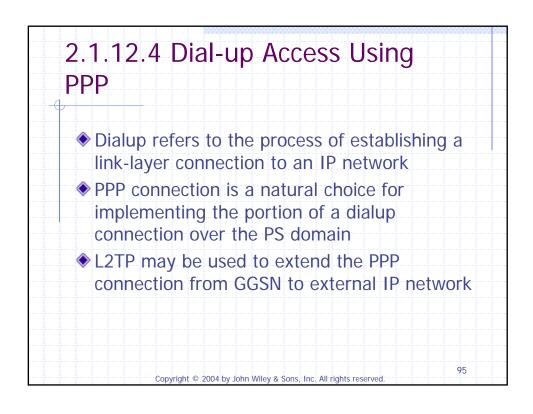


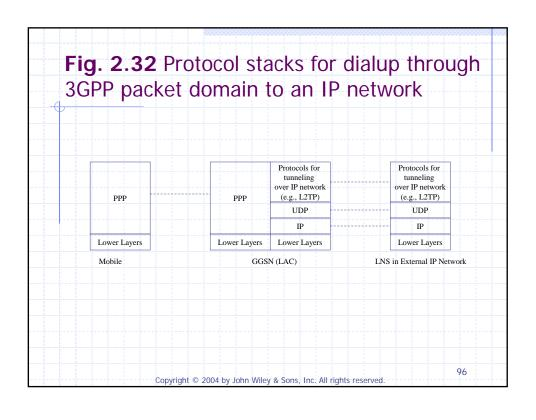


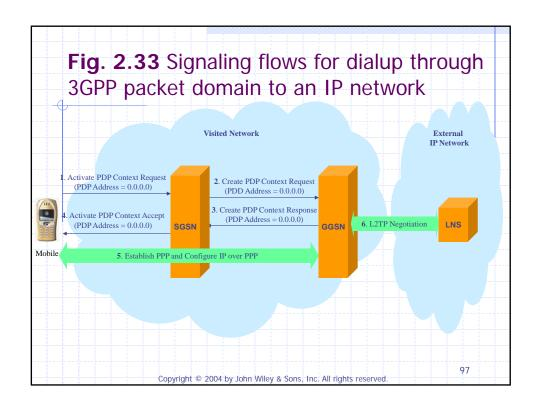


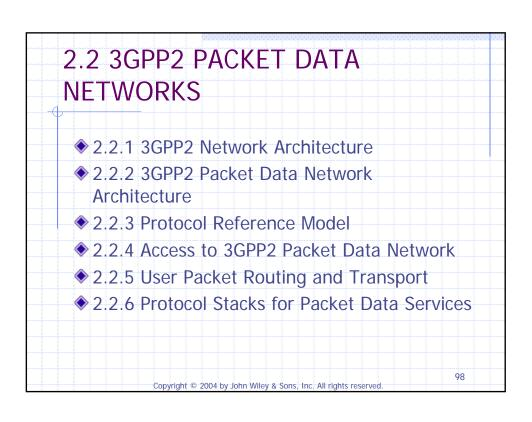




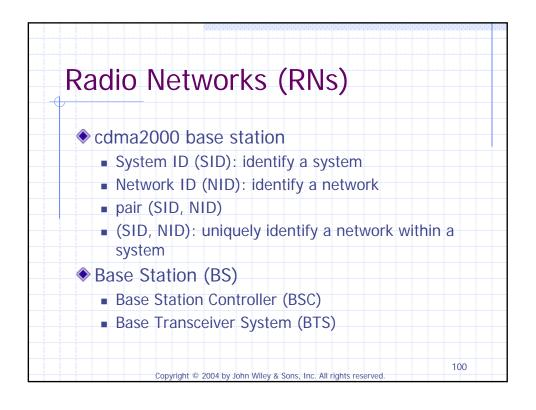


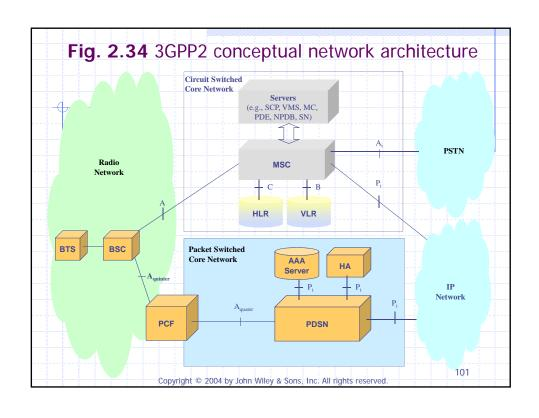


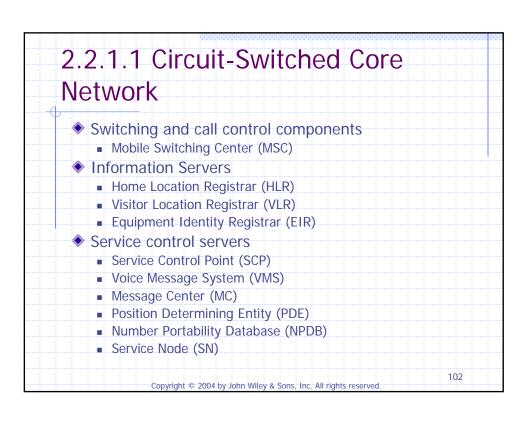




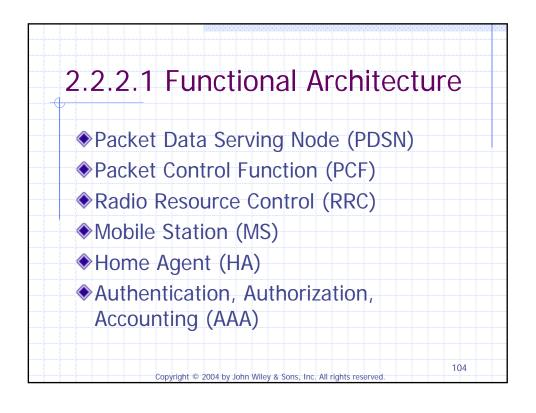
# 2.2.1 3GPP2 Network Architecture Core network circuit-switched domain packet-switched domain Radio Networks (RNs): based on circuit-switched technologies and is used for both circuit-switched and packet-switched services

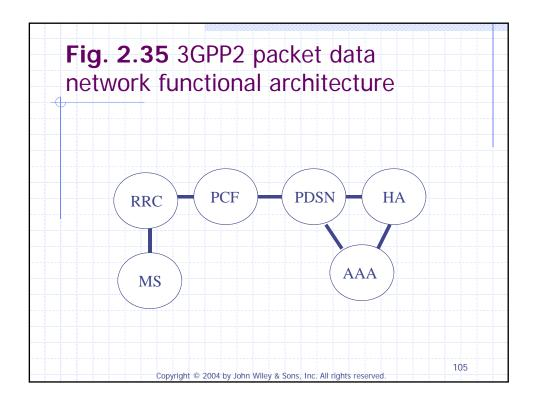






# 2.2.2 3GPP2 Packet Data Network Architecture • 2.2.2.1 Functional Architecture • 2.2.2.2 Reference Network Architecture Copyright © 2004 by John Wiley & Sons, Inc. All rights reserved.





## Packet Data Serving Node (PDSN)

- Route IP packets between the 3GPP2 network and any external IP networks
- Route IP packets between mobile terminals inside the same operator's 3GPP2 network
- Act as an IP address server to assign IP address to mobiles
- Act as a PPP server for mobiles (i.e., establish, maintain and terminate PPP session to a mobile terminal)
- Provide mobility management functions (FA)
- Communicate with an AAA server to authenticate and/or authorize MS

Copyright © 2004 by John Wiley & Sons, Inc. All rights reserved.

## Packet Control Function (PCF)

- Establish, maintain, and terminate layer-2 connections to the PDSN
- Maintain reachability information for mobile terminals
- Relay IP packets between RN and PDSN
- Tracks status of radio resources
- Communicate with RRC function on the BSC to manage radio resources

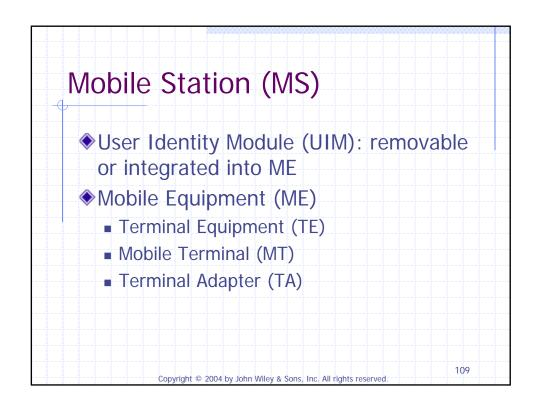
Copyright © 2004 by John Wiley & Sons, Inc. All rights reserved.

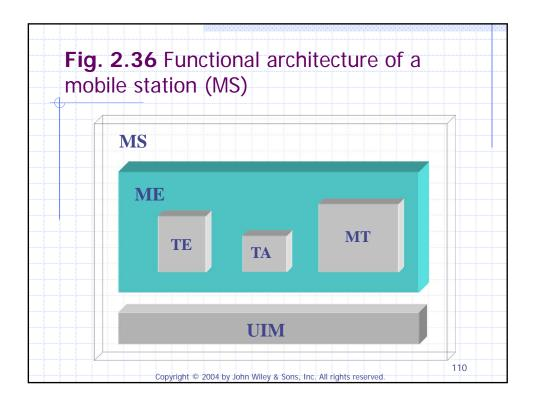
107

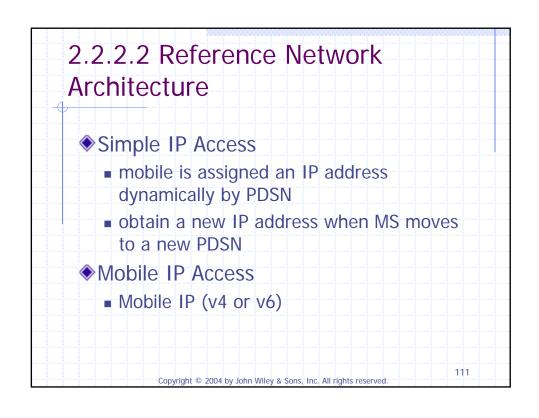
## Radio Resource Control (RRC)

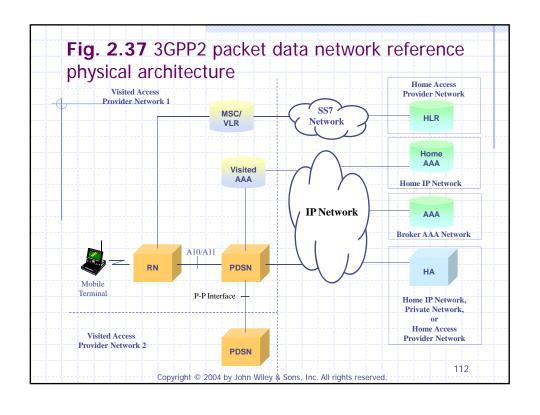
- Establish, maintain, and terminate radio connections to mobiles and management radio resources allocated to these connections
- Broadcast system information to mobiles
- Maintain status of mobile terminals (e.g., active, dormant)

Copyright © 2004 by John Wiley & Sons, Inc. All rights reserved



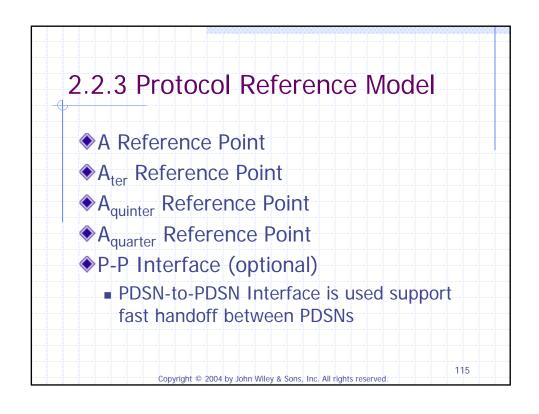


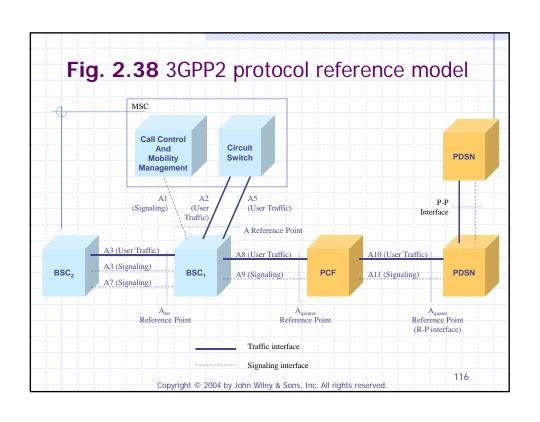




# IPv6 PDSN acts as an IPv6 access router PPP is established between MS and PDSN IPv6 over PPP PDSN sends Router Advertisement MS can use IPv6 stateless autoconfiguration to construct and configure a local IPv6 address Copyright © 2004 by John Wiley & Sons, Inc. All rights reserved. 113

# Relation with CS Network Many critical capabilities in PS network rely on CS network handoff, paging, connection setup PS network does not directly interface with the CS network CS procedures are initiated by the BSC inside RN upon receiving data or requests from PCF





## A Reference Point

- ◆ Interface A1: carry signaling traffic between the Call Control and Mobility Management functions of the MSC and the Call Control function of the BSC
- ◆ Interface A2 and A5: carry different types of user traffic between the switch component of MSC and Selection and Distribution Unit (SDU) on BSC

Copyright © 2004 by John Wiley & Sons, Inc. All rights reserved

117

## A<sub>ter</sub> Reference Point

- Interface A3: carry signaling and user traffic between SDU on a source BSC and a target BTS for supporting soft handoff
  - A3 signaling controls the allocation and use of A3 user traffic channels
- Interface A7: carry other signaling information not carried by the A3 interface between a source and a target BS

Copyright © 2004 by John Wiley & Sons, Inc. All rights reserved.

## A<sub>quinter</sub> Reference Point

- A8 interface: transport user data traffic
- A9 interface: signaling between a BSC and a PCF
- The A8 and A9 interfaces are also used to support mobility between BSCs under the same PCF

Copyright © 2004 by John Wiley & Sons, Inc. All rights reserved

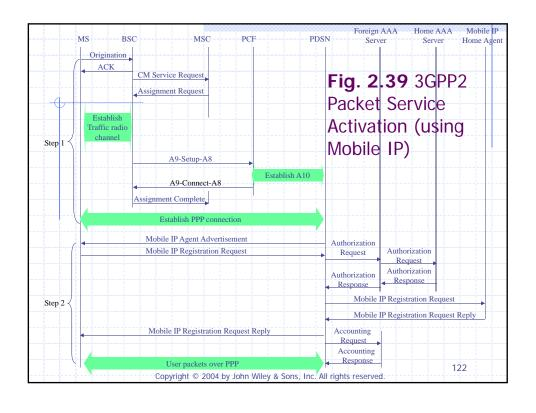
119

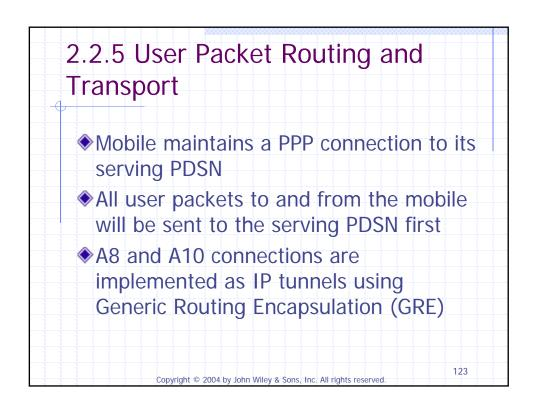
## A<sub>quarter</sub> Reference Point (R-P Interface)

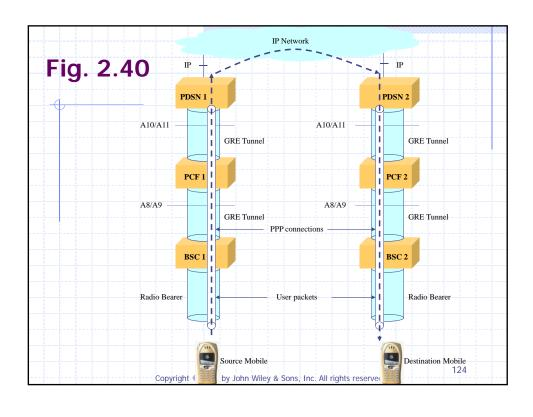
- A10 interface: provide a path for user traffic
- ◆A11 interface: signaling between the PCF and the PDSN
- ◆The A10 and A11 interfaces are also used to support mobility between PCFs under the same PDSN

Copyright © 2004 by John Wiley & Sons, Inc. All rights reserved.

# 2.2.4 Access to 3GPP2 Packet Data Network Step 1: Gain access to PDSN Step 1-A: Gain access to the Radio Network. Step 1-B: Setting up resources between the BSC and the PDSN. May not need to set up A8 connection Step 1-C: Establish PPP connection between mobile and PDSN. Step 2: MIPv4 registration







## 2.2.6 Protocol Stacks for Packet Data Services

- ◆2.2.6.1 Protocol Stacks over A9 and A11 Interfaces
- 2.2.6.2 Protocol Stacks over A8 and A10 Interfaces
- 2.2.6.3 Protocol Stacks over P-P Interface
- 2.2.6.4 Protocol Stacks Between Mobile and PDSN

Copyright © 2004 by John Wiley & Sons, Inc. All rights reserved

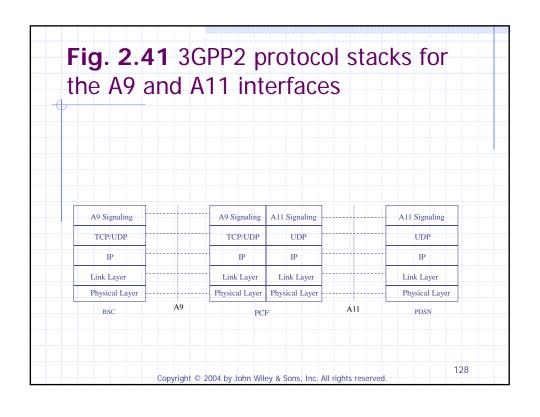
125

## 2.2.6.1 Protocol Stacks over A9 and A11 Interfaces

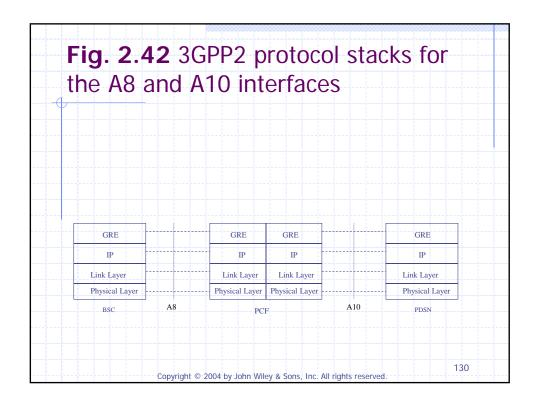
- Main messages of A9
  - A9-Setup-A8 and A9-Connect-A8
  - A9-Release-A8 and A9-Release-A8 Complete
  - A9-Disconnect-A8
  - A9-Update-A8 and A9-Update-A8 Ack
  - A9-Air Link (AL) Connected and A9-Air Link (AL)
     Connected Ack
  - A9-Air Link (AL) Disconnected and A9-Air Link (AL)
     Disconnected Ack

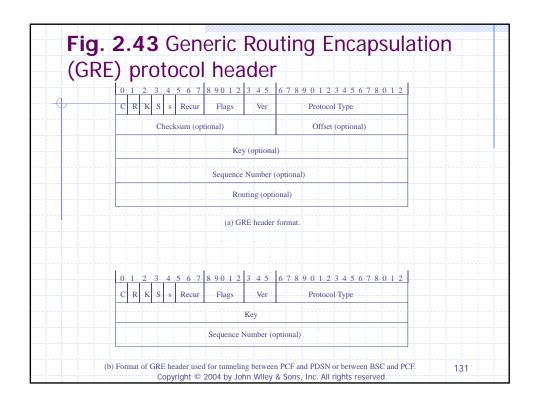
Copyright © 2004 by John Wiley & Sons, Inc. All rights reserved

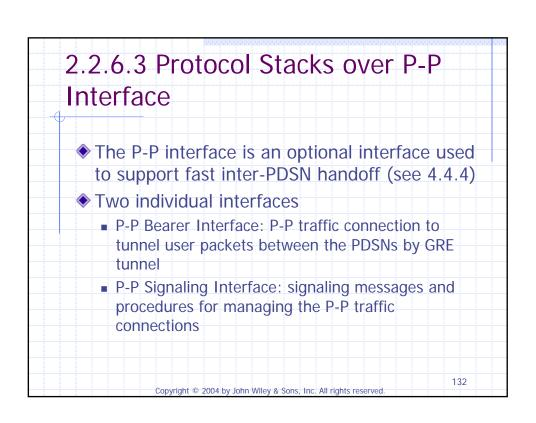
# 2.2.6.1 Protocol Stacks over A9 and A11 Interfaces (Cont.) A11 signaling protocol is modeled after the Mobile IPv4 protocol PDSN acts as if it was a MIPv4 HA PCF acts as if it was a MIPv4 FA Main messages of A11 A11 Registration Request A11 Registration Reply A11 Registration Update A11 Registration Acknowledge Soft state: PCF periodically sends A11 Registration Request to refresh A10 connection

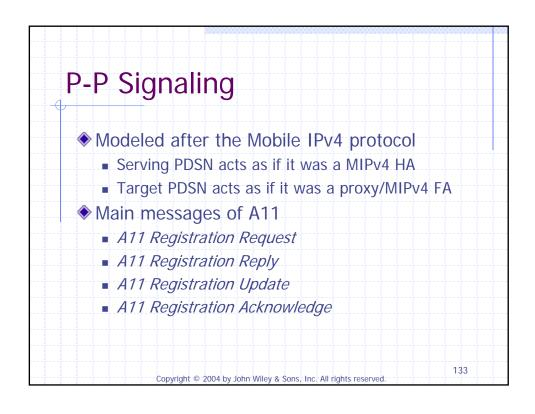


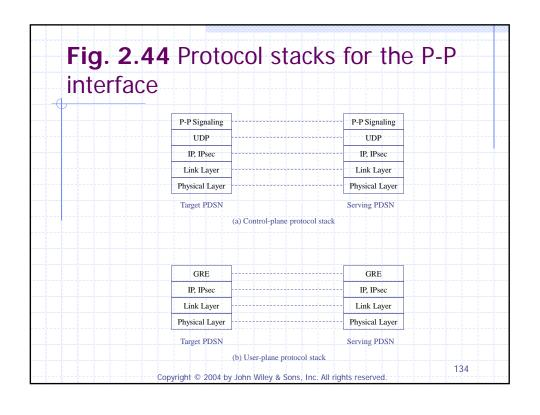
## 2.2.6.2 Protocol Stacks over A8 and A10 Interfaces • GRE encapsulates a user packet by adding a GRE header to the user packet • Sequence Number: ensure packet delivery order • Key: identify the IP packets to and from each mobile terminal • PCF Session Identifier (PCF SID) • PDSN Session Identifier (PDSN SID)






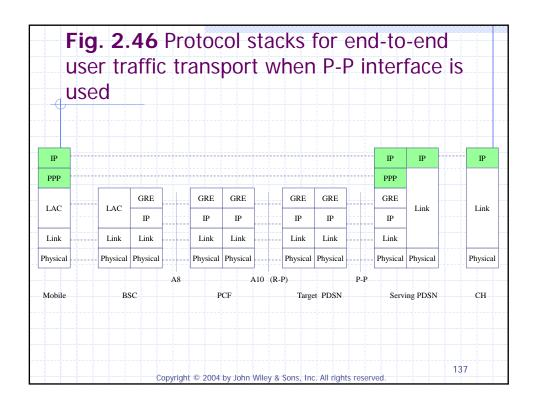


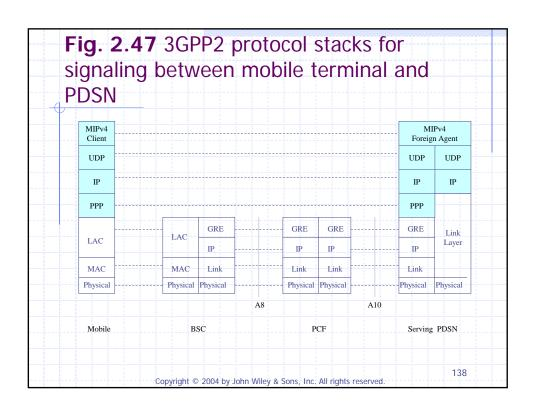




# 2.2.6.4 Protocol Stacks Between Mobile and PDSN Mobile is not in the process of fast inter-PDSN handoff (without P-P interface) Link Access Control (LAC): establish, use, modify, remove of radio links With P-P interface Signaling between a mobile and its serving PDSN Set up PPP MIPv4 registration Copyright © 2004 by John Wiley & Sons, Inc. All rights reserved.







## 2.3 MWIF ALL-IP MOBILE NETWORKS

- MWIF seeks to develop an end-to-end all-IP wireless network that will use IETF protocols to support all networking functions at the network-layer and higher layers, including naming and addressing, signaling, service control, routing, transport, mobility management, quality of service mechanisms, security, accounting, and network management.
- Unlike the 3GPP and 3GPP2 networks, the MWIF architecture will no longer rely on protocols or network entities in circuitswitched core networks.

Copyright © 2004 by John Wiley & Sons, Inc. All rights reserved

\_\_i\_\_

### 2.3.1 Network Architectures

- Core Network
  - All-IP using standard IETF protocols
  - Independent of access-specific technologies used in different Access Networks
- Access Networks

Copyright © 2004 by John Wiley & Sons, Inc. All rights reserved.

